Analytical Study of MFR Routing Algorithm for Mobile Ad hoc Networks

Khaled Ahmed Abood Omer

Dept. of Computer Science and Engineering, Faculty of Engineering, University of Aden, Aden P.O. Box 5697 Yemen Email: k abood@hotmail.com

(Received 20/12/08/183; accepted for publication 31/05/2009)

Keywords: Ad hoc networks, MFR routing algorithm, analytic model, message delivery.

Abstract. In mobile ad hoc network (MANET), efficient routing algorithm must deal with the changing network topology created by mobility of nodes. Therefore, the aim of a MANET routing protocol is to establish a correct and efficient route between a source node and a destination node for delivering a message in a timely manner. In this paper, we analyze the performance of Most Forward within Radius (MFR) routing algorithm for mobile ad hoc networks. We use an analytic model to evaluate the performance of MFR algorithm. The results show that, successful message delivery decreases with the increase in the number of links or with the increase in number of nodes in the network. Also successful message delivery increases as the lifetime of message delivery decreases.

1. Introduction

A mobile ad hoc network (MANET) consists of a collection of wireless nodes that can communicate with each other. This network provides connectivity in areas where there is no other networking infrastructure available. A routing protocol for ad hoc networks must be distributed, since in view of the dynamic topology no centralized point of control is possible. It should generate routes quickly so that they can be used before topology changes [1]. The routing algorithms that use the position of nodes (that is their coordinates in two dimensional space) in routing a message from source to destination are called position based routing. The position of nodes may be available directly by communicating with a satellite, using GPS (Global Positioning System) [2], if nodes are equipped with a small low power GPS receiver [3].

In MANETs, node mobility causes frequent unpredictable topological changes. Hence this mobility makes communication links break and these breaks may occur at a rapid rate. This dynamic change of network topology is the key challenge that MANET routing protocols must overcome. Several position based routing protocols have been proposed that deal with this mobility problem. Therefore, any attempt to provide efficient routing protocol in MANETs must deal with the changing network topology created by mobility of nodes. Mobile Ad hoc networks are useful for many applications where fixed network infrastructure is not available such as disaster recovery, law enforcement activities, automated battlefields, rescue/emergency operations, crowd control, conferences, and educational classrooms [1, 4].

In this paper we present an analytic model to study the performance of MFR routing protocol. In the next section, we discuss the related work. In section 3, we present the analytic model to study the MFR routing algorithm. We discuss the results in section 4. Finally we conclude the findings of this work in section 5.

2. Related Work

Position based routing algorithms use information about the geographical location of the participating nodes in the networks [3, 4, 5, 6, 7, 8,].

There are three main strategies used in position based routing algorithms: greedy routing, directed flooding, and hierarchical routing. The basic idea behind these algorithms is to forward a packet or message towards node(s) that are closer to the destination than itself. Greedy routing algorithms forward the packet to one of its neighbors whereas the directed flooding forwards the packet to more nodes in the direction of the destination. Hierarchical routing algorithms are combination of position based and topology based (non position based) routing algorithms. Position based routing is typically used for long distances (i.e. when the forwarding node and destination are far away), while a non-position based routing is used at local level (i.e. the packet is closer to the destination).

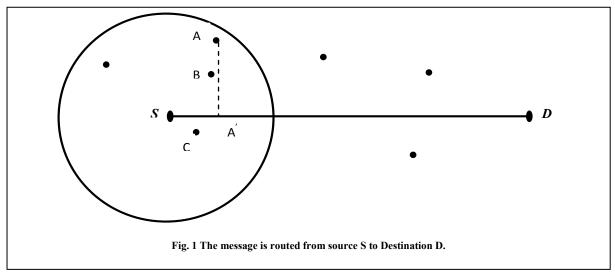
In greedy routing, a node tries to forward the packet to one of its neighbors that are closer to the destination than the node itself. If more than one neighboring nodes exists, then different choices are possible to select the best neighboring node. Examples of greedy routing algorithms are: Most Forward progress within Radius (MFR) [9, 10], Compass Routing (referred as DIR) [11], Geographic Distance Routing (GEDIR) [12].

Most Forward within Radius algorithm (MFR) is a greedy routing algorithm that tries to minimize the number of hops a message has to travel to reach the destination D. The distance between a source node Sand the projection A' of a neighbor node A onto the line connecting the source S and destination D is defined as *progress* shown in Fig. 1. MFR routing algorithm forwards the message to a neighbor node that makes the most progress towards the destination D, while neighbors with negative progress are ignored. In Fig. 1. node A is considered as the best neighbor for node S to further forward the message to destination D in MFR algorithm.

3. Analytical Model

In this section we present an analytic model of MFR routing algorithm. This model is used to evaluate the performance of MFR routing algorithm [13, 14, 15, 16, 17]. Lifetime of a wireless link is defined as the amount of time (time interval) the link is available for transmission, and its unit is seconds. We consider the lifetime of a wireless link between two nodes in the network as a continuous random variable. Further, we consider a route from a source node S to destination node D that contains a sequence of m wireless links for m-1 intermediate nodes. Let X_1 be the lifetime of the ith link in the route. We the assume that lifetimes $X_{i}, i = 1, 2, \dots, m-1$ are exponentially, independently and identically distributed (iid) random variables, each with rate μ [15, 16]. When any link of the route breaks, then the route fails between the source S and destination D. Therefore the lifetime of this route r that consists of m links is a random variable expressed as follows

$$X_{r} = \min(X_{l_{1}}, X_{l_{2}}, \dots, X_{l_{m}})$$
(1)



Where X_r is also exponentially distributed random variable with rate $m \mu$. The lifetime of using a single route r is a random variable R with rate $m \mu$, where $R = X_r$.

To analyze this MFR routing algorithm, we consider the probability of successful message delivery as a performance metrics. This metric signifies the probability that the lifetime of a route is larger than the lifetime of a message delivery.

It is clear that successful message delivery may finish during a lifetime *R*. We derive the probability *Q* that message delivery or transmission finishes within *R*. Further, assume the lifetime of a message delivery is an exponentially distributed random variable *Y* with rate λ . It is clear that *Y* and *R* are independently continuous random variables. The probability density function (pdf) of *R* is f_R(t). The probability of a successful message delivery is expressed as

$$Q = p(Y < R)$$

$$Q = \int_{t=0}^{\infty} p(Y < R | R = t) f_{R}(t) dt$$

$$Q = \int_{t=0}^{\infty} p(Y < R | R = t) m \mu e^{-m\mu t} dt$$

$$Q = \int_{t=0}^{\infty} \int_{y=0}^{y=t} \lambda e^{-\lambda y} dy m \mu e^{-m\mu t} dt$$

$$Q = \int_{t=0}^{\infty} (1 - e^{-\lambda t}) m \mu e^{-m\mu t} dt$$

$$Q = \int_{t=0}^{\infty} m \mu e^{-m\mu t} dt - \int_{t=0}^{\infty} m \mu e^{-(\lambda + m\mu)t} dt$$

$$Q = \lambda / (\lambda + m\mu)$$
(2)

The mean wireless links is the average distance between any pair of nodes or the average path length

[18] is given by the formula
$$m \approx \frac{\ln(n)}{\ln(k)}$$

where m is the distance between two nodes in terms of wireless links or hop counts, n is the number of the nodes in the network, and k is the connectivity of the network (i.e. the average number of neighbors of a node in the network). Therefore, the probability of successful message delivery is given by

$$Q = \lambda / (\lambda + \mu \ln(n) / \ln(k))$$
(3)

4. Numerical Results

In this section, we present and discuss numerical results that show the performance of MFR routing algorithm. We choose the lifetime of a wireless link to be 1.0 unit of time interval in seconds, i.e. $\mu = I$. First we study the effect of varying the number of wireless links on the probability of successful message delivery. We select three cases for the lifetimes of message delivery (1, 0.5 and 0.1) seconds such that $\lambda=1$, 2 and 10. Fig. 2 shows the probability of successful message delivery vs. number of links. The figure shows that the probability of successful message delivery decreases as the number of links increases. This is because the probability of the route to break increases as the number of links of that route increases. It is clear that the probability increases as the lifetimes of the message delivery decreases.

Next we study the impact of varying the lifetimes of message delivery on the probability of successful message delivery. We select three cases for the number of wireless links (1, 5 and 10). Fig. 3 shows the probability of successful message delivery vs. lifetimes of message delivery. The figure shows that the probability of successful message delivery decreases as the lifetime of message delivery increases.

Also we study the impact of varying the connectivity of the network on the probability of successful message delivery as shown in Fig. 4. The figure shows that as the connectivity of the network increases, the probability of successful message delivery increases. Further, it is clear that the probability increases as the lifetimes of the message delivery decreases.

Also we study the impact of varying the number of nodes in the network on the probability of successful message delivery as shown in Fig. 5. In this case, we select the connectivity of the network k= 8. The figure shows that as the number of nodes of the network increases, the probability of successful message delivery increases. Further, it is clear that the probability increases as the lifetimes of the message delivery decreases.

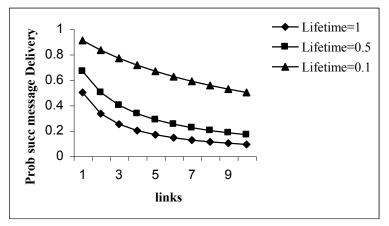


Fig. 2 Probability of Successful message delivery vs. number of links.

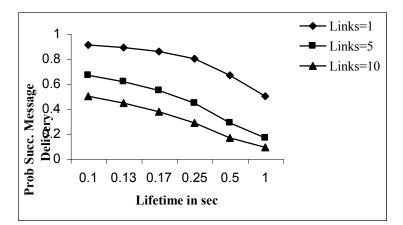


Fig. 3 Probability of Successful message delivery vs. lifetime of message delivery.

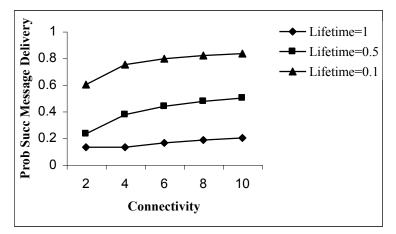


Fig. 4 Probability of Successful delivery vs. Connectivity of the network.

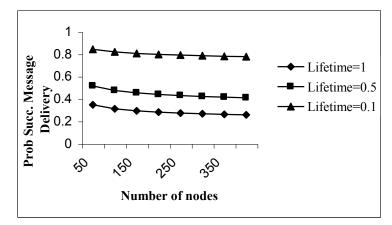


Fig. 5 Probability of Successful delivery vs. number of nodes in the network.

5. Conclusion

In this paper, we analyze the performance of Most Forward within Radius (MFR) routing algorithm for mobile ad hoc networks. We present the analytic model based on the lifetimes of the wireless links and the successful message delivery. We use the probability of successful message delivery as performance metrics. The results show that, the probability of successful message delivery decreases with the increase in the number of links. Also this probability decreases as the number of nodes in the network increases, and the probability of successful message delivery decreases as the lifetime of message delivery increases. Finally the probability of successful message delivery increases as the lifetime of message delivery decreases.

References

- Abolhasan M., Wysocki T., Dutkiewicz E., 2003, A review of routing protocols for mobile ad hoc networks, Elsevier Journal of Ad Hoc Networks 2, pp. 1-22.
- [2] "NAVSTAR GPS operation", Web site http://tycho.usno.navy.mil/gpsinfo.html
- [3] Stojmenovic I., 2002, Handbook of Wireless Networks and Mobile Computing, Wiley.
- [4] Chlamtac I., Conti M., Liu J-N, 2003, Mobile ad hoc networking: imperatives and challenges, Elsevier Journal of Ad Hoc Networks 1, pp. 13-64.
- 5 Frey H., 2004, Scalable Geographic Routing Algorithms for Wireless Ad Hoc Networks, IEEE Network, pp. 18-22.
- [6] Giordano S., Stojmenovic I., Blazevic Lj., 2001, Position based routing algorithms for ad hoc networks: A taxonomy, http://www.site.uottawa.ca/~ivan/wireless.html
- [7] Stojmenovic I., 2002, Position-Based routing in ad hoc networks," IEEE Communication Magazine, pp. 128-134.
- [8] Mauve M., Widmer J., and Hartenstein H., 2001, A survey on Position-Based Routing in Mobile Ad Hoc Networks, *IEEE Network*, pp. 30-39.
- [9] Takagi H., and Klienrock L., 1984, optimal transmission ranges for Randomly Distributed Packet Radio Terminals, IEEE Transactions on Communications, Vol. Com 32, No. 3, pp. 246-257.
- [10] Woo S. M., and Singh S., 2001, Scalable Routing Protocol for Ad Hoc Networks, Wireless network, vol. 7, pp. 513-529.
- [11] Kranakis E., Singh H. and Urrutia J., 1999, Compass routing on geometric networks, Proc. 11th Canadian Conference on Computational Geometry, Vancouver.

- [12] Lin X. and Stojmenovic I., 1998, Geographic Distance Routing in ad hoc wireless networks. *Technical report TR-98-10, SITE*, University of Ottawa.
- [13] Li J, Pan Y, Xiao Y, 2005, Performance study of multiple dynamic source routing protocols for mobile ad hoc networks, J. Parallel and distributed computing, vol. 65, pp 169-177.
- [14] Corson S. and Macker J., Mobile Ad hoc Networking (MANET): Routing Protocol Performance Issues and Evaluation Considerations, RFC 2501, and IETF website <u>http://www.ietf.org/html.charters/manet-charter.html</u>.
- [15] Ross S. M., 2003, Introduction to Probability Models, Elsevier.
- [16] Papoulis A., 1990, Probability and statistics, Prentice-Hall Inc.
- [17] Trivedi K. S., 2003, Probability and Statistics with Reliability, Queuing, and Computer Science Applications, 2nd Edition Willey.
- [18] Albert R., and Barabasi A, 2002, Statistical mechanics of complex networks, Reviews of modern physics, Vol. 74, pp. 47-97.

دراسة تحليلية لخوارزمية التوجيه في شبكات الحاسوب الجوال MFR

خالد أحمد عبود عمر قسم علوم الحاسب والهندسة، كلية الهندسة جامعة عدن، ص. ب: ٥٦٩٧ ه، عدن، اليمن k abood@hotmail.com

(قدم للنشر في ٢٠٠٨/١٢/٢٠م؛ وقبل للنشر في ٣١/٥٠/٣٠م)

ملخص البحث. تعتبر خوارزمية التوجيه فعالة في شبكات الحاسوب النقال (الجوال) عندما تتعامل بفعالية مع الشبكة التي تتسم بالتغير المستمر نتيجة لحركة النقاط (اجهزة الحاسوب في الشبكة). لهذا فان هدف خوارزمية التوجيه في شبكات الحاسوب النقال هو ايجاد المسار الصحيح والفاعل بين الحاسوب المصدر والهدف لتسليم الرسائل او البيانات في الزمن المناسب. في هذا البحث يتم تحليل اداء خوارزمية التوجيه MFR المستخدمة في شبكات الحاسوب النقال. وقد استخدم نموذج تحليلي لتقييم اداء حوارزمية التوجيه MFR. ولقد اظهرت النتائج ان الرسائل الواصلة بنجاح الى الهدف تتناقص مع ازدياد اعداد مراحل الربط (links) او ازدياد عدد الاجهزة المتنقلة (النقاط) في الشبكة. ايضا اظهرت النتائج ان الرسائل الواصلة بنجاح تزايد مع تناقص زمن الرسائل الواصلة.