Effect of tobacco control policies on perinatal and child health: a systematic review and meta-analysis





 $Timor\ Faber,\ Arun\ Kumar,\ Johan\ P\ Mackenbach,\ Christopher\ Millett,\ Sanjay\ Basu,\ Aziz\ Sheikh,\ Jasper\ V\ Been$

Summary

Background Tobacco smoking and smoke exposure during pregnancy and childhood cause considerable childhood morbidity and mortality. We did a systematic review and meta-analysis to investigate whether implementation of WHO's recommended tobacco control policies (MPOWER) was of benefit to perinatal and child health.

Methods We searched 19 electronic databases, hand-searched references and citations, and consulted experts to identify studies assessing the association between implementation of MPOWER policies and child health. We did not apply any language restrictions, and searched the full time period available for each database, up to June 22, 2017. Our primary outcomes of interest were perinatal mortality, preterm birth, hospital attendance for asthma exacerbations, and hospital attendance for respiratory tract infections. Where possible and appropriate, we combined data from different studies in random-effects meta-analyses. This study is registered with PROSPERO, number CRD42015023448.

Findings We identified 41 eligible studies (24 from North America, 16 from Europe, and one from China) that assessed combinations of the following MPOWER policies: smoke-free legislation (n=35), tobacco taxation (n=11), and smoking cessation services (n=3). Risk of bias was low in 23 studies, moderate in 16, and high in two. Implementation of smoke-free legislation was associated with reductions in rates of preterm birth (-3·77% [95% CI -6·37 to -1·16]; ten studies, 27 530 183 individuals), rates of hospital attendance for asthma exacerbations (-9·83% [-16·62 to -3·04]; five studies, 684 826 events), and rates of hospital attendance for all respiratory tract infections (-3·45% [-4·64 to -2·25]; two studies, 1681020 events) and for lower respiratory tract infections (-18·48% [-32·79 to -4·17]; three studies, 887 414 events). Associations appeared to be stronger when comprehensive smoke-free laws were implemented than when partial smoke-free laws were implemented. Among two studies assessing the association between smoke-free legislation and perinatal mortality, one showed significant reductions in stillbirth and neonatal mortality but did not report the overall effect on perinatal mortality, while the other showed no change in perinatal mortality. Meta-analysis of studies on other MPOWER policies was not possible; all four studies on increasing tobacco taxation and one of two on offering disadvantaged pregnant women help to quit smoking that reported on our primary outcomes had positive findings. Assessment of publication bias was only possible for studies assessing the association between smoke-free legislation and preterm birth, showing some degree of bias.

Interpretation Smoke-free legislation is associated with substantial benefits to child health. The majority of studies on other MPOWER policies also indicated a positive effect. These findings provide strong support for implementation of such policies comprehensively across the world.

Funding Chief Scientist Office Scotland, Farr Institute, Netherlands Lung Foundation, Erasmus MC.

Copyright © The Author(s). Published by Elsevier Ltd. This is an Open Access article under the CC BY 4.0 license.

Introduction

Almost half of children worldwide are regularly exposed to second-hand smoke, and 28% of the 600 000 deaths each year related to second-hand smoke occur in children. ^{1,2} Maternal smoking and second-hand smoke exposure during pregnancy are detrimental to fetal growth and development, leading to adverse birth outcomes such as preterm birth, low birthweight, being small for gestational age, and perinatal and infant mortality. ³⁻⁸ Additionally, second-hand smoke exposure presents substantial health risks postnatally by increasing the risk of asthma and respiratory tract infections. ^{1,9}

Protection of children from the adverse health implications of second-hand smoke during important

phases of development and the subsequent disease burden carried on into adulthood is crucial. The WHO Framework Convention on Tobacco Control (FCTC) aims to reduce tobacco consumption and second-hand smoke exposure through national tobacco control programmes.² In 2008, six MPOWER measures were introduced to guide FCTC implementation (panel).^{2,10} With tobacco use increasingly becoming a problem of developing countries already experiencing the largest burden of early-life morbidity and mortality, the absence of tobacco regulation is set to be a big driver of betweencountry inequality in child health outcomes.¹¹ However, evaluations of the effectiveness of tobacco control interventions have generally excluded children, focusing instead on smoking rates and adult health outcomes.¹²⁻¹⁴

Lancet Public Health 2017; 2: 420–37

See Comment page e392

Division of Neonatology

(T Faber MPH, IV Been PhD).

Department of Paediatrics

(T Faber, J V Been), and Department of Obstetrics and Gynaecology (J V Been), Erasmus University Medical Centre—Sophia Children's Hospital, Rotterdam, Netherlands: Department of Public Health, Erasmus University Medical Centre, Rotterdam, Netherlands (T Faber. Prof J P Mackenbach PhD); Centre of Medical Informatics, Usher Institute of Population Health Sciences and Informatics, University of Edinburgh, Edinburgh, UK (JV Been, A Kumar MSc, Prof A Sheikh MD); Public Health Policy Evaluation Unit, School of Public Health, Imperial College London, London, UK (Prof C Millett PhD); Prevention Research Center. Stanford University, Stanford, CA. USA (S Basu PhD): Division of General Internal Medicine and Primary Care, Brigham and Women's Hospital/Harvard Medical School, Boston, MA, USA (Prof A Sheikh); and Department of Medicine. Harvard Medical School. Boston, MA, USA (Prof A Sheikh) Correspondence to:

Correspondence to: Dr Jasper V Been, Division of Neonatology, Erasmus University Medical Centre—Sophia Children's Hospital, PO Box 2060, 3000 CB Rotterdam, Netherlands i.been@erasmusmc.nl

Research in context

Evidence before this study

Tobacco smoke exposure is the world's leading cause of preventable morbidity and premature mortality. Children cannot control their tobacco smoke exposure and therefore need protection through tobacco control measures. In a previous systematic review, we investigated the associations between smoke-free legislation and perinatal and child health outcomes. We searched 14 online medical research databases, the WHO International Clinical Trials Registry Platform, handsearched references and citations, and consulted a panel of experts in the field to identify published and unpublished literature in any language from January, 1975, to May, 2013, on the associations between smoke-free legislation and our outcomes of interest. The primary outcomes were preterm birth, low birthweight, and hospital attendance for asthma. We identified 11 studies showing that smoke-free legislation was associated with significant reductions in preterm birth and severe asthma exacerbations. Studies have since addressed various knowledge gaps identified in our previous review, including assessments of the effect of smoke-free legislation on respiratory tract infections, the most important contributor to the global burden of paediatric morbidity and mortality associated with tobacco smoke exposure. The increased number of studies now available was also anticipated to allow investigation of another knowledge gap: exploration of a potential dose-response association between the comprehensiveness of smoke-free laws and their effect on child health. Furthermore, we sought to substantially broaden the focus of our study by evaluating the early-life health effect of the entire range of WHO-recommended tobacco control policies (ie, MPOWER). Following a prespecified and

peer-reviewed protocol, we did a comprehensive literature search for experimental and quasi-experimental studies assessing associations between implementation of MPOWER policies and key perinatal and childhood outcomes associated with tobacco smoke exposure.

Added value of this study

To our knowledge, this is the first systematic review examining the association between the full spectrum of MPOWER policies and perinatal and child health. Our findings add value to the existing evidence base by identifying a link between smoke-free legislation and a substantial reduction in severe paediatric respiratory tract infections, providing consistent evidence that comprehensive smoke-free laws are associated with broad health effects, and collating evidence supporting the potential for other MPOWER measures to benefit child health. We also identified several key knowledge gaps, including a shortage of studies in low-income and middle-income countries, and of studies assessing MPOWER measures other than smoke-free legislation, tobacco tax increases, and smoking cessation

Implications of all the available evidence

With most of the world's population currently not covered by comprehensive tobacco control policies, there is great potential for global public health gains by protecting unborn babies and children from tobacco smoke exposure. Future efforts should focus on increasing the uptake of comprehensive MPOWER policies worldwide to protect the health of children, while developing and evaluating new and ongoing tobacco control policy initiatives around the world.

In a previous systematic review,15 we partly addressed this gap in the literature by synthesising available evidence on the effect of smoke-free legislation (ie, "P" in MPOWER, for "Protect people from tobacco smoke") on perinatal and child health. By combining data from 11 studies, we found smoke-free legislation to be associated with substantial reductions in preterm birth and hospital admissions for asthma among children. Studies have since addressed various knowledge gaps identified in our review, including assessments of the effect of smokefree legislation on respiratory tract infections and on general practitioner (GP) consultations.16-19 The increased number of studies now available was also anticipated to allow investigation of another knowledge gap: exploration of a potential dose-response association between the comprehensiveness of smoke-free laws and their effect on child health. In addition to addressing this association, we sought to substantially broaden the focus of our systematic review by systematically evaluating the early-life health effect of the entire range of MPOWER measures. This analysis has implications for the Sustainable Development Goal 3 (SDG 3) aims to strengthen FCTC implementation

and reduce child mortality. As such, findings from this study can guide policy making for prioritisation of the most effective tobacco control policies to protect child health, especially in parts of the world where MPOWER implementation is lagging behind, while identifying the key remaining knowledge gaps that need to be addressed.

Methods

Search strategy and selection criteria

This systematic review and meta-analysis was done according to a peer-reviewed protocol that is published²⁰ and registered with PROSPERO (CRD42015023448). We followed the PRISMA checklist when reporting our findings.²¹ Ethical approval was not required for this study.

Studies were eligible for inclusion if they investigated the association between one or more MPOWER tobacco control policies and health outcomes among fetuses, neonates, or children (ie, the majority of the study population aged <12 years).

We searched for published studies in the following databases: Cochrane Central Register of Controlled Trials (CENTRAL), MEDLINE, Embase, PsycINFO,

Cumulative Index to Nursing and Allied Health Literature (CINAHL), WHO Global Health Library (in addition to MEDLINE, covering African Index Medicus [AIM], LILACS, Index Medicus for the Eastern Mediterranean Region [IMEMR], Index Medicus for South-East Asia Region [IMSEAR], Western Pacific Region Index Medicus [WPRIM], WHO Library Database [WHOLIS], and Scientific Electronic Library Online [SciELO]), IndMED, ISI Web of Science, KoreaMed, EconLit, Paediatric Economic Database Evaluation (PEDE), Google Scholar, and the ProQuest database of PhD dissertations. We searched the WHO International Clinical Trials Registry Platform (ICTRP) for unpublished studies.

The appendix (p 1) contains an overview of the search strategies for each database. We did not apply any language restrictions, and searched the full time period available for each database. Searches were updated on June 22, 2017. To identify any additional relevant studies, we hand-searched reference lists of, and citations to, included studies and relevant review papers, and consulted experts in the field (appendix p 2).

We focused on studies that evaluated governmental public health interventions that could be classified according to the MPOWER acronym (panel), with the exception of "M" since "Monitoring tobacco use and prevention policies" itself was not expected to affect health outcomes. We followed the methodological approach recommended by the Cochrane Effective Practice and Organization of Care (EPOC) group to select studies with the most robust designs for our primary analyses: randomised controlled trials (including cluster randomised controlled trials), controlled clinical trials (including cluster controlled clinical trials), interrupted time series studies (including difference-in-difference designs, which were categorised as controlled interrupted time series studies), 22 and controlled before-and-after studies. To assess the robustness of our findings, we also included non-EPOC study designs in sensitivity analyses: uncontrolled before-and-after studies, prospective or retrospective cohort studies, and case-control and nested case-control studies. Primary and secondary outcomes were selected on the basis of their established associations with maternal smoking during pregnancy and prenatal or childhood second-hand smoke exposure, 23,24 and their relative contributions to the global burden of adverse child health.^{1,25} Our primary outcomes of interest were perinatal mortality, preterm birth, asthma exacerbations requiring hospital attendance, and respiratory tract infections requiring hospital attendance. Secondary outcomes of interest were stillbirth, early neonatal mortality, neonatal mortality, late neonatal mortality, post-neonatal mortality, infant mortality, child mortality, extremely low birthweight, very low birthweight, low birthweight, birthweight (continuous scale), very small for gestational age, small for gestational age, extremely preterm birth, very preterm birth, gestational age (continuous scale), congenital anomalies, asthma, wheezing, respiratory tract infections, upper respiratory tract infections, lower respiratory tract infections, otitis media with effusion, and chronic cough. Studies were excluded if they only measured smoking prevalence, smoking behaviour, second-hand smoke exposure, surrogate outcomes, or economic outcomes. Studies that reported outcomes for both adults and children were included if paediatric subgroup data were available.

Data analysis

Two reviewers (TF and AK) independently assessed all search results by title and abstract, and by full text for potential eligible studies identified. Any disagreements were resolved through joint discussion or via an adjudicator (JVB).

Relevant data were extracted with a customised data extraction form (appendix, pp 3-5). Study authors were contacted for clarification where necessary and to obtain relevant data that were missing from the reports.

A risk-of-bias assessment form was created on the See Online for appendix basis of EPOC criteria for interrupted time series and controlled before-and-after studies. 26 The Effective Public Health Practice Project (EPHPP) tool was adapted to assess the risk of bias of observational studies.27 Two reviewers (TF and AK) independently extracted data and assessed risk of bias, with disagreements resolved through discussion or arbitration (IVB).

Point estimates and corresponding 95% CIs for effect sizes or association measures were extracted. For dichotomous outcomes, risk ratios (RRs) were extracted. Where RRs were not available, we calculated RRs from odds ratios (ORs) using the following formula, where PEER is the patient-expected event rate in the control group:

$RR = OR/(1 - PEER) + (PEER \times OR)$

When PEER was not available in interrupted time series studies we used the overall event rate across the study population as an approximation. For outcomes that could occur more than once (eg, hospital attendances for asthma and respiratory tract infections), we used incidence rate ratios (IRRs).

Aggregated effect estimates were calculated to assess the association between each tobacco control policy and individual health outcomes, where feasible. Relative risk differences were extracted or calculated from absolute risk differences and were pooled in random-effects metaanalyses given anticipated heterogeneity. Step changes (ie, immediate risk changes) following introduction of an intervention were pooled in separate analyses from slope changes (ie, gradual risk changes). Heterogeneity was assessed by the I2 statistic. For the meta-analyses, we selected the effect estimate of the most comprehensive intervention within each MPOWER category from each

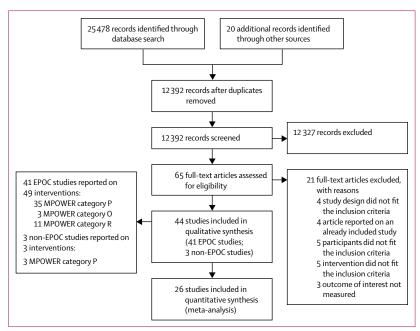


Figure 1: PRISMA flow diagram

EPOC= Effective Practice and Organization of Care (a Cochrane Review Group). MPOWER=WHO's recommended tobacco control policies (see panel).

Panel: MPOWER policies²

Monitor tobacco use

Eligible policies include those that enforce accurate measurement of the extent of the tobacco epidemic and of the interventions to control it.

Protect people from smoke

Eligible policies include legislation to create smoke-free public environments (both indoors and outdoors).

Offer help to quit tobacco use

Eligible policies include tobacco cessation advice or interventions offered through health-care services, free telephone quit lines, and providing access to free or low-cost cessation medicines.

Warn about the dangers of tobacco

Eligible policies include health warnings on tobacco products, plain packaging of tobacco products, and mass media campaigns to educate the public about the dangers of tobacco.

Enforce bans on tobacco advertising, promotion and sponsorship

See WHO Framework Convention on Tobacco Control (FCTC) guidelines for implementation of Article 13, which provides a non-exhaustive list of advertising, promotion, and sponsorship within the terms of the FCTC.¹¹

Raise taxes on tobacco

Eligible policies include increasing percentage excise tax share in final tobacco.

study. In case of overlapping populations between studies, we selected one study according to the following hierarchy: the lowest risk of bias, the most comprehensive intervention, or the largest study population. We also extracted data on changes in smoking behaviour and second-hand smoke exposure if reported. The comprehensiveness of smoke-free legislation was assessed by counting the number of locations that were made completely smoke-free, out of eight prespecified options as suggested by WHO.² Policies that were completely smoke-free in all eight locations were considered to be comprehensive.

We did sensitivity analyses to explore the robustness of our findings by reanalysing the data for the primary outcomes with the addition of non-EPOC studies, and by restricting analyses to studies with low risk of bias and moderate risk of bias. Where possible, we did subgroup analyses according to the comprehensiveness of each intervention. Where possible, the effect of each intervention was reported according to socioeconomic status, alongside its overall effect.

We assessed risk of bias across studies using funnel plots when ten or more studies were included in a metaanalysis.

Role of the funding source

The funders of the study had no role in study design, data collection, data analysis, data interpretation, or writing of the report. The corresponding author had full access to all the data in the study and had final responsibility for the decision to submit for publication.

Results

We identified 25 478 citations from bibliographic databases and an additional 20 from other sources. After removal of duplicates, 12 392 unique citations were screened by title and abstract, and 65 full texts were sourced. Of these, 41 EPOC studies^{16-19,28-64} and three non-EPOC studies⁶⁵⁻⁶⁷ fit the inclusion criteria (figure 1; appendix, pp 6, 7). The EPOC studies included data from more than 57 million births, and from 4·6 million GP diagnoses and 2·7 million hospital admissions for respiratory conditions.

The appendix (pp 8–20) details the main characteristics of the EPOC studies. Among these, 26 were interrupted time series studies, ^{16–19,31,32,37,38,40,42,43,45,46,48,50–52,54,55,57,-59,61-64} 14 were controlled interrupted time series studies, ^{28,29,33–36,39,41,44,47,49,53,56,60} and one had a regression discontinuity design, ³⁰ a quasi-experimental design bearing close resemblance to interrupted time series methodology. ⁶⁸ The three non-EPOC studies were uncontrolled before-and-after studies (appendix, p 21). ^{65–67} Model characteristics of individual studies can be found in the appendix (pp 22–31). The EPOC studies were done in 14 countries across North America (24 studies) ^{18,28,29,31,33,55,63,83,941–43,45–47,49,50,53,54,56,77,59-61} and Europe (16 studies), ^{16,17,30,32,34,37,40,44,48,51,52,55,58,62-64} with one study from Hong Kong, China. ¹⁹ Several US studies

	Details of intervention	Population at risk (n)	Events (n)	Slope before intervention	Direct change in events (step change, %; 95% CI)	Sustained change in events per year (slope change, %;	Summary of findings
				events per year)		(15,000	
Perinatal mortality	ality						
(2016)™	First smoke-free law: workplaces and public transport except for restaurants and bars† (allowing designated smoking areas) Second smoke-free law: expansion of first smoke-free law: expansion of erstaurants and bars‡ (allowing designated smoking areas)	1980727	13 027	NA because of non-linear time trend	First smoke-free law: -1.99% (-8.95 to 5.96) Second smoke-free law: -5.96% (-12.93 to 1.99)	۷.	National smoke-free workplaces and public transport, and smoke-free restaurants and bars, were not associated with significant changes in perinatal mortality
Preterm birth							
(2016) ³⁰	Public places and workplaces (including restaurants and bars)	1800906	126527	¥	Analysis of a 1, 2, 3, or 5 month time window around the intervention cutoff date (July 1, 2007): ±1 month, -4.67% (-16.00 to -0.93); ±2 months, -8.42% (-15.05 to -1.86); ±3 months, -5.60% (-10.31 to -0.93); ±5 months, -3.73% (-7.48 to -0.93)	ح 2	National comprehensive smoke-free legislation was associated with an immediate 4–9% decrease in preterm births
(2016)³¹	Comprehensive (workplaces, restaurants, and bars) Restrictive (workplaces and restaurants, no restriction in bars) Moderate (workplaces, partial restriction in restaurants, and no restriction in bars) Limited (partial restriction in workplaces, any restriction in restaurants, and no restaurants, and no restriction in pars)	293715	32.250	N N	Comprehensive: -0-015%\$ (-0.022 to -0.008) Restrictive: 0.003%\$ (-0.005 to 0.011) Moderate: 0.004%\$ (-0.002 to 0.010) Limited: 0.001%\$ (-0.006 to 0.007)	Y	County-wide, comprehensive smoke-free legislation was associated with a 0.015 percentage point decrease in pretem births, whereas less restrictive laws were not associated with changes in incidence of preterm births
Bharadwaj (2014)³⁴	Restaurants and bars (in addition to existing smoke-free laws in public places and workplaces)	822 (intervention group), 3185 (control group)	46 (intervention group), 189 (control group)	N.	-2.55%§ (-5.52 to 0.42)	٩	National smoke-free restaurants and bars were not associated with significant changes in pretern births among women working in restaurants and bars
Cox (2013)**	Public places and workplaces (excluding catering industry), restaurants (in addition to existing smoke-free laws in public places and workplaces); and bars serving food (in addition to existing smoke-free laws in public places and workplaces, including restaurants)	606877	36663	¥	Public places and workplaces: single smoke-free lawff, -0.59% (-2.63 to 1.49); final modell , no significant changes Restaurants (in addition to public places and workplaces): single smoke-free lawff, -2.28% (-4.73 to -0.15); final model , -3.18% (-5.38 to -0.94) Bars serving food (in addition to restaurants and public places and workplaces): single smoke-free lawff, -1.24% (-3.05 to 0.60); final model , no significant changes	Public places and workplaces: single smoke-free lawt, -1.95% (-3.50 to -0.37); final model‡, no significant changes. Restaurants (in addition to public places and workplaces): single smokefree lawf, -1.42% (-2.87 to 0.05); final model‡, no o.05); final model‡, no oretaurants and public places and workplaces): single smoke-free lawf, single smoke-free lawf, -2.10% (-4.82 to 0.69); final model‡, -3.50% (-6.35 to -0.57)	National smoke-free public places and workplaces were not associated with significant changes in preterm births; expansion of national smoke-free legislation to include restaurants was associated with an immediate 3.2% reduction in preterm births; and expansion of national smoke-free legislation to include bars was associated with a gradual 4% per year decrease in preterm births.
							(Table 1 continues on next page)

Population a risk Fuerist (n) Isopebation a risk Population a risk Popu							
18755 NR		Population at risk (n)	Events (n)	Slope before intervention (% change in events per year)	Direct change in events (step change, %; 95% CI)	Sustained change in events per year (slope change, %; 95% CI)	Summary of findings
583530 NR NR No significant changes*** No significant changes*** 18755 NR 1-19%5 (-4.3 to 0.5) NA NR NR Workplaces 0.07%5 (-0.11 to 0.23) NA 16.198 65.4 1535071 NR Workplaces 0.07%5 (-0.49 to -0.09) NA 16.198 65.4 1535071 NR Crude -11.07% (-0.49 to -0.09) Adjusted 3.33% (-0.33 to 4.66) 16.198 65.4 1535071 NR Crude -11.07% (-0.49 to -0.09) Adjusted 3.33% (-0.33 to 4.66) 16.198 65.4 1535071 NR Workplaces with complete away in co							
18 755 NR 1-9%5 (-43 to 0.5) NA NR Notoplaces: 0.0%5 NA 15 198 654 1555071 NR (-0.11 to 0.5) Restaurants: 0.09%5 (-0.49 to -0.09) 16 198 654 1555071 NR 0.72%5 (-0.11 to 1.55) NA 209 756 41 998 NR 0.72%5 (-0.11 to 1.55) NA 209 756 41 998 NR 0.72%5 (-0.11 to 1.55) NA 200 248 54 54 1.55071 NR 0.72%5 (-0.11 to 1.55) NA 20-24 years: 54 12 Activation of the complete NA 0.72%5 (-0.11 to 1.55) NA 20-24 years: 54 12 Maternal age NR 0.72%5 (-0.59) 4djusted: 38% 20-24 years: 54 12 Maternal age NR 0.72%5 (-0.59) 1.42 to 6.30) 20-24 years: 54 12 Maternal age NR 0.72%5 (-0.59) 1.42 to 6.30) 210 72 34 1.02% 0.72%5 (-0.89 to 7.25) 0.72%5 (-0.89 to 7.25) 0.72%5 (-0.80 to 7.25) 210 24 years: 37 18 0.72%5 (-0.89 to 7.25) 0.72%5 (-0.89 to 7.25) 0.72%5 (-0.89 to 7.25)	Public places and workplaces (including inestaurants and bars)	583 530	N N	N N	No significant changes**	No significant changes**	State-wide, smoke-free public places and workplaces were not associated with significant changes in preterm birth
NR NR Workplaces. 0.07% 5 Restaurants: 0.09% 5 Restaurants: 0.09% 5 Restaurants: 0.09% 5 (-0.11 to 0.25) Restaurants: 0.09% 5 (-0.13 to 0.31) NA 16.198 654 1.555 071 NR 0.72% 5 (-0.11 to 1.55) NA 709 756 41.998 NR Crude: -11.07% 5 (-0.11 to 1.55) NA 709 756 41.998 NR Crude: -11.07% 5 (-0.12 to 0.20) Adjusted: 3.3% 6 (-0.01 to 0.20) 709 756 41.998 NR Workplaces with complete NA 709 756 Maternal age NR Workplaces with complete NA 20-24 years: 2.0-24 years: 2.0-24 years: 2.0-24 years: 3.13 20-24 years: 3.54 Na chef-free laws: NR NA 10173 Algerted: -11.72% 6 (-1.5 to 1.1); 25-34 years: 3.54 Adjusted: -11.72% 6 (-1.5 to 0.2) Adjusted: -1.5 to 4.9); Ad	Public places and workplaces (including restaurants and bars)	18 755	Z.	N.	-1.9%§ (-4.3 to 0.5)	∀	National smoke-free legislation was not associated with significant changes in pretern birth among female restaurant and bar workers compared with women working in places other than restaurants and bars.
16 198 654 1555 071 NR 0.72%§ (-0.11 to 1.55) NA 709 756 41 998 NR Crude: -11.07% Crude: 228% (-0.03 to 4.66) 709 756 41 998 NR Adjusted: -11.72% (1.42 to 6.30) Maternal age <20	Workplaces, restaurants, and bars	X	Z.	X X	Workplaces: 0.07% {	₹ Z	State-wide or county smoke-free workplaces and restaurants were not associated with significant changes in preterm births, state-wide or county smoke-free bars were associated with an immediate 0.3 percentage point decrease in preterm births.
709 756 41998 NR Crude: -11.07% Crude: 228% (-0.03 to 4-66) Maternal age Maternal age NR Workplaces with complete NA Adjusted: -11.72% (1.42 to 6:30) (-15.97 to -7.35) Adjusted: -11.72% Maternal age Maternal age NR Workplaces with complete NA 20-24 years: 5413 Smoke-free laws: NR NA NA 101.723 7120 restrictions: NR NA Maternal age Maternal age Restaurant with complete NA Maternal age Maternal age c-24 years: 0.2% (-15.14-9); 20-24 years: 0.2% (-15.14-9); 183.74 Maternal age -1.5 to 1.1; 25-34 years, 20-24 years: 0.2% (-1.5 to 4.9); 183.44 Maternal age -1.5 to 1.1; 25-34 years, -0.3% (-1.9 to 0.7) Restaurants with smoking restrictions: maternal age -1.5 to 1.1; 25-34 years, -34 years: 53 109 -34 years: 3718 -0.3% (-1.9 to 0.7) Restaurants with smoking -470199 19321 NR Crude: -6% (-1.2 to 1.1) Adjusted: -2.2 to 4.9; Adjusted: -2.2 to 0.4;	100% smoke-free workplaces and restaurants	16 198 654	1555071	NR N	0.72%§ (-0.11 to 1.55)	NA	State-wide smoke-free workplaces and restaurants were not associated with significant changes in preterm births
Maternal age NR Workplaces with complete NA years: 54132 <20 years: 5413	Public places and workplaces (including restaurants and bars)	709 756	41998	Z.	Crude: -11.07% (-15.15 to -6.79) Adjusted: -11.72% (-15.87 to -7.35)	Crude: 2.28% (-0.03 to 4.66) Adjusted: 3.83% (1.42 to 6.30)	National smoke-free public places and workplaces were associated with an immediate 12% decrease in preterm births, and a subsequent gradual 4% increase per year
470199 19321 NR Crude: -6% (-10 to -1) NA Adjusted: -5% (-10 to 0) Adjusted: -5% (-10 to 0) Crude: -10 to -1) NA 6717 (intervention S15 (intervention NR group), 2767 (control group) Crude: -20.6% (-34.7 to -3.4) NA Adjusted: -23.1% (control group) (-40.1 to -1.3) (-40.1 to -1.3)	Workplaces with complete smoke-free law Workplaces with smoking restrictions (requiring designated smoking areas) Restaurants with complete smoke-free laws Restaurants with smoking restrictions (requiring designated smoking areas)	Maternal age <20 years: 54132 Maternal age 20–24 years: 101723 Maternal age 25–34 years: 183763 Maternal age >34 years: 53 109	Maternal age <20 years: 5413 Maternal age 20-24 years: 7120 Maternal age 25-34 years: 11 026 Maternal age >34 years:	¥	Workplaces with complete smoke-free laws: NR Workplaces with smoking restrictions: NR Restaurants with complete amode-free laws: maternal age <20 years, 0.7% (-3.5 to 4.9); 20-24 years, -0.2% (-1.5 to 1.1); 25-34 years, -0.6% (-1.9 to 0.2); >34 years, -0.6% (-1.9 to 0.7); >34 years, -0.6% (-1.9 to 0.7); >34 years, -0.6% (-1.1 to 0.9); 25-34 years, -0.6% (-1.1 to 0.9); 25-34 years, -0.6% (-1.1 to 0.9); 25-34 years, -0.8% (-1.2 to 0.4); >34 years, -0.3% (-1.7 to 1.1)	₹ V	State-wide complete smoke-free laws were not associated with significant changes in preterm births, but state-wide restaurant smoking restrictions were associated with a 0.8 percentage point decrease in preterm births among women aged 25-34 years
6717 (intervention S15 (intervention NR group), 32 293 Crude: -20.6% (-34.7 to -3.4) NA Adjusted: -23.1% (control group) (control group) (-40.1 to -1.3)	Public places and workplaces (including restaurants and bars)	470199	19321	N N	Crude: -6% (-10 to -1) Adjusted: -5% (-10 to 0)	NA	State-wide smoke-free legislation was associated with a 5% decrease in pretern births 9 months after its implementation
	Public places and workplaces (including restaurants and bars)	6717 (intervention group), 32 293 (control group)		NR	Crude: -20.6% (-34.7 to -3.4) Adjusted: -23.1% (-40.1 to -1.3)	NA	City-wide smoke-free public places and workplaces were associated with a 23% decrease in preterm births

	Details of intervention	Population at risk (n)	Events (n)	Slope before intervention (% change in events per year)	Direct change in events (step change, %; 95% CI)	Sustained change in events per year (slope change, %; 95% CI)	Summary of findings
(Continued from Peelen (2016) ^{58*}	(Continued from previous page) Peelen (2016) ^{93*} First smoke-free law†: workplaces and public transport except for restaurants and bars (allowing designated smoking areas) Second smoke-free law†: expansion of first smoke-free law to include restaurants and bars (allowing designated smoking areas)	1972 163	116043	NA because of non-linear time trend	First smoke-free law: 0.94% (-1.89 to 3.77) Second smoke-free law: -0.94% (-3.78 to 2.83)	V. ∀	National smoke-free workplaces and public transport, and smoke-free restaurants and bars, were not associated with significant changes in preterm births
Simón (2017) ⁸²		5302374	416 595	Z Z	First smoke-free law: 4-6% (2-9 to 6-2) Second smoke-free law: -4-5% (-6.1 to -2-9)	V V	National partial smoke-free legislation was associated with a 5% increase in pretern births; the subsequent national comprehensive smoke-free legislation was associated with a 5% decrease in pretern births
Vicedo- Cabrera (2016) ⁶³	Vicedo- Public places and workplaces (including Cabrera restaurants and bars), with several (2016) ⁶³ exceptions in the hospitality sector†† Asthma exacerbations recuiring hospital attendance	446492	24482	NR P	-3·56% (-9·29 to 2·53)	∀ Z	Federal smoke-free legislation was not associated with a significant change in pretern births
Ciaccio (2016)³⁵	Public places and workplaces (including restaurants and bars)	13 246 809	335588	χ.	-17% (-18 to-15)	V V	State or local smoke-free legislation was associated with an immediate 17% decrease in emergency department visits for asthma
Croghan (2015)³⁵	Public places and workplaces (including restaurants and bars)	Ä	1531	1·1% (0·2 to 2·0)	-24.9% (-40.5 to -5.3)	-1.5% (-2.9 to -0.1)	National smoke-free legislation was associated with an immediate 25% decrease in emergency department visits for children with asthma, and a subsequent gradual 1.5% decrease peryear
Galán (2017)⁴º	First smoke-free law: complete smoke-free workplaces and partial smoke-free restaurants and bars Second smoke-free law: public places and workplaces (including restaurants and bars)	X X	N N	Z Z	First smoke-free law: 25.0% (-2.6 to 60.4) Second smoke-free law: -11.0% (-28-6 to 11.1)	∀ Z	Partial and comprehensive national smoke-free legislation were not associated with significant immediate changes in asthma-related hospital admissions via emergency departments
Gaudreau (2013) ⁴²	Public places and workplaces (including restaurants and bars), allowing designated smoking areas	Z Z	3050	NR	11% (-37 to 95)	0% (-2 to 2)	Provincial smoke-free public places and workplaces were not associated with significant changes in hospital admissions for paediatric asthma
Hawkins (2016) ¹⁸	State or local 100% smoke-free workplaces or restaurants, or both	Z Z	128 807	ZK T	State: -3% (-8 to 2) Local: 2% (-6 to 11)	٩	State or local smoke-free workplaces or restaurants were not associated with significant changes in emergency department visits for paediatric asthma
Landers (2014)**	100% smoke-free workplaces, restaurants, and bars‡‡	N N	¥ Z	Mean rate across all states and years: 9.02 per 10.000 per quarter (SD 9.66; range 0.00–144.47)	Any state law: 0.12%§ (-0.38 to 0.62) Any county law: -1.32%§ (-2.64 to 0.00) Interaction term of state law and county law: 0.51%§ (-1.04 to 2.06)	NA	County-level smoke-free laws were associated with a one percentage point decrease in discharge rates among children admitted for asthma, state smoke-free laws were not associated with significant changes in discharge rates among children admitted for asthma, besides the effect of county laws
							(Table 1 continues on next page)

	Details of intervention	Population at risk Events (n) (n)	Events (n)	Slope before intervention (% change in events per year)	Direct change in events (step change, %; 95% CI)	Sustained change in events per year (slope change, %; 95% CI)	Summary of findings
(Continued fro	(Continued from previous page)						
Mackay (2010) ⁵¹	Public places and workplaces (including restaurants and bars)	Z Z	21415	4.4% (3.3 to 5.5)	N A	-19.5% (-22.4 to -16.5)	National smoke-free public places and workplaces were associated with a gradual 20% decrease per year in paediatric emergency asthma admissions
Millett (2013)™	Public places and workplaces (including restaurants and bars)	NR T	217381	2.2% (2 to 3)	-8.9% (-11 to -7)	-3.4% (-4 to -2)	National smoke-free public places and workplaces were associated with an immediate 9% decrease in emergency admissions to hospital for paediatric asthma, and a subsequent gradual 3% decrease per year
Rayens (2008) ⁵⁹	Most businesses open to the public (including restaurants and bars)§§	395 116	5322	12.7%	-18.0% (-29.0 to -4.0)	N.A.	The county-wide smoke-free law in most public places was associated with an 18% decrease in emergency department visits for paediatric asthma
Shetty (2011) ⁶¹	All workplaces except restaurants and bars: 100% smoke-free Any smoke-free workplace, restaurant, or bar law	N N	Z	¥	100% smoke-free workplaces: 14-6% (3-7 to 25-5) Any smoke-free law: 9-0 (-1 to 19-1)	₹ Z	State-wide or region-wide 100% smoke-free workplaces were associated with a 15% increase in hospital admissions for children with asthma; there was no evidence for an association between any state-wide or region-wide smoke-free legislation and asthma admissions
RTI admission:	RTI admissions (upper and lower)						
Been, Millett (2015) ¹⁶	Public places and workplace (including restaurants and bars)	NR T	1651675	N.	-3·5% (-4·7 to -2·3)	-0.5% (-0.9 to -0.1)	National smoke-free legislation was associated with an immediate 4% reduction and an additional 0-5% annual reduction in childhood acute RTI hospital admissions
Vicedo- Cabrera (2017) ⁶⁴	Public places and workplaces (including restaurants and bars), with several exceptions in the hospitality sector††	NR	29345	NR	2:7% (-9.7 to 16.7)	NA	Federal smoke-free legislation was not associated with a significant change in RTI hospital admissions
Upper RTI admissions	iissions						
Been, Millett (2015) ¹⁶	Public places and workplaces (including restaurants and bars)	NR T	979370	ZK.	1.9% (0.5 to 3.2)	-1.9 (-2.3 to -1.5)	National smoke-free legislation was associated with an initial immediate 2% increase in childhood upper RTI hospital admissions, followed by a gradual decrease of 2% per year
Hawkins (2016) ¹⁸	State or local 100% smoke-free workplaces or restaurants, or both	NR R	410686	NR R	State: -2% (-6 to 2) Local: 6% (-2 to 14)	NA	State or local smoke-free workplaces or restaurants were not associated with significant changes in emergency department visits for upper RTIs
Lower RTI admissions	issions						
Been, Millett (2015) ¹⁶	Public places and workplaces (including restaurants and bars)	Z Z	672305	X X	-13·8% (-15·6 to -12·0)	0.2% (-0.6 to 0.9)	National smoke-free legislation was associated with an immediate 14% reduction in childhood lower RTI hospital admissions
							(Table 1 continues on next page)

sb		ree workplaces or sociated with an gency department	Comprehensive smoke-free legislation was associated with an immediate 34% reduction in hospital admissions for childhood lower RTB, and a subsequent gradual decrease of 14% per year
Summary of findin		State-wide smoke-free workplaces or restaurants were associated with an 8% decrease in emergency department visits for lower RTIs	Comprehensive smoke-free legislation was associated with an immediate 34% reduction in hospital admissions f childhood lower RTIs, and a subsequen gradual decrease of 14% per year
Sustained change in events Summary of findings per year (slope change, %; 95% Cl)		AA	-13.9% (-16.0 to -11.7)
Direct change in events (step change, %; 95% Cl)		State: -8% (-13 to -4) Local: 3% (-6 to 12)	-33·5% (-36·4 to -30·5)
Slope before intervention (% change in events per year)		Z Z	Z Z
ation at risk Events (n)		139 239	75 870
Population at ri (n)		Z Z	691480
Details of intervention	(Continued from previous page)	State or local 100% smoke-free workplaces or restaurants, or both	Public places and workplaces (including 691480 restaurants)
	(Continued fro	Hawkins (2016) ¹⁸	Lee (2016) ¹⁹

bowling alleys, bingo halls, convenience stores, laundromats, and other business open to the public. NA=not applicable. NR=not reported. RTI=respiratory tract infection. *Both smoke-free laws were accompanied by a tobacco tax increase and mass-media campaign. pars (two states); workplaces and restaurants (one state); and workplaces (one state). §§Including, but not limited to restaurants, bars,

able 1: Association between implementation of smoke-free legislation and primary outcomes

assessed the same outcomes in partially overlapping study populations. 18,29,31,36,38,43,45,46,49,53,56,59,61

Risk of bias of individual studies is reported in detail in the appendix (pp 32, 33). For the EPOC studies, risk of bias was low in 23 studies, ^{16–18,28,30–33,36,37,39,40,44–48,51–53,58,63,64} moderate in 16,^{19,34,35,41–43,49,50,54–57,59–62} and high in two.^{29,38} For the non-EPOC studies, risk of bias was high for two studies^{66,67} and unclear for one.⁶⁵

28 studies assessed the association between smoke-free legislation and one or more primary outcomes (ie, perinatal mortality, preterm birth, asthma exacerbations requiring hospital attendance, and respiratory tract infections requiring hospital attendance), five assessed the association between tobacco taxation and primary outcomes, and two assessed the association between policies providing smoking cessation services and our primary outcomes (tables 1, 2, and 3); four studies assessed a combination of these interventions, and ten studies only assessed secondary outcomes. A metanalysis was only possible for studies on smoke-free legislation because studies on tax increases and smoking cessation services had variable outcome reporting and overlapping study populations.

A national study from the Netherlands, comprising 1980727 births, found no change in perinatal mortality following a law to prohibit smoking in workplaces and on public transport, or following expansion of the law to include restaurants and bars. In a study from England, comprising 10 291113 births, comprehensive smoke-free legislation in public places and workplaces (including restaurants and bars) was associated with a reduction in stillbirths (-7.8%; 95% CI -18.0 to -3.5) and neonatal deaths (-7.6%; -11.7 to -3.4). The overall effect on perinatal mortality (ie, stillbirths and early neonatal deaths combined) was not reported in this study. Therefore, no meta-analysis was possible with these two studies.

15 studies investigated the association between smokefree legislation and preterm births. $^{30,31,34,37,43-46,52-54,56,58,62,63}$ In the meta-analysis, smoke-free legislation was associated with a significant immediate reduction in preterm births (ten studies, 27530183 individuals; -3.77% [95% CI -6.37 to -1.16]; figure 2A). Two studies caused some funnel plot asymmetry suggestive of publication bias, but this asymmetry was unlikely to have affected our findings (appendix p 34). No additional gradual change in preterm births was evident (two studies, 1316633 individuals; -0.01% per year [95% CI -6.76 to 6.73]; figure 3A). One study⁴⁷ examined the association between provision of smoking cessation services and preterm births. Medicaid enrolment policies permitting low-income pregnant women to receive smoking cessation services were not associated with a change in preterm births (table 2).47 Reductions in preterm birth were observed after tobacco tax increases among women in specific population subgroups in two studies. 46,53 One study reported tobacco taxation to be associated with reduced rates of preterm

	Details of intervention	Population at risk (n)	Events (n)	Slope before intervention (% change in events per year)	Direct change in events (step change, %; 95% CI)	Sustained change in events per year (slope change, %; 95% CI)	Summary of findings
Preterm birth							
Jarlenski (2014) ⁴⁷	State adoption of one of two optional Medicaid enrolment policies, allowing more low-income pregnant women to receive prenatal care, including smoking cessation services (presumptive eligibility and the unborn child option)*	24544	NR	NR	Overall: -1·4%§ (-4·7 to 2·0) Comprehensive: -2·2%§ (-5·9 to 1·5) Non-comprehensive: 1·3%§ (-2·4 to 5·1)	NA	Neither optional Medicaid enrolment policy was associated with significant changes in preterm birth
Asthma exacerbat	ions requiring hospital attendance						
Hawkins (2016) ¹⁸	Health reform legislation that provided counselling for smoking cessation and tobacco cessation treatment to Medicaid recipients	NR	112808	NR	2% (-4 to 8)	NA	The state-wide health reform legislation in MA, USA, was not associated with significant changes in emergency department visits for asthma
Upper RTI admissi	ons						
Hawkins (2016) ¹⁸	Health reform legislation that provided counselling for smoking cessation and tobacco cessation treatment to Medicaid recipients	NR	337628	NR	-6% (-10 to -1)	NA	The state-wide health reform legislation in MA, USA, was associated with a 6% decrease in emergency department visits for upper RTIs
Lower RTI admissi	ons						
Hawkins (2016) ¹⁸	Health reform legislation that provided counselling for smoking cessation and tobacco cessation treatment to Medicaid recipients	NR	113137	NR	0% (-6 to 6)	NA	The state-wide health reform legislation in MA, USA, was not associated with significant changes in emergency department visits for lower RTIs

NR=not reported. NA=not applicable. RTI=respiratory tract infection. *Presumptive eligibility: low-income pregnant women are presumed to be eligible for Medicaid, so they can receive care (including smoking cessation services) while their Medicaid applications are still pending. The unborn-child option: the state can consider a fetus a "targeted low-income child", allowing coverage of prenatal care (including smoking cessation services) and delivery to low-income pregnant women, even if they cannot provide documentation of citizenship or residency.

Table 2: Association between implementation of smoking cessation services and primary outcomes

birth among white mothers with low levels of education and among black mothers irrespective of level of education (table 3). The other study reported a 0·7 percentage point decrease in preterm births per USD\$ increase in tax among women aged 20–24 years, and a 1·0 percentage point decrease per USD\$ increase in tax among women older than 34 years (table 3). The study of the study

Associations between smoke-free legislation and the incidence of hospital attendances for childhood asthma were reported in ten studies (table 1). 18,36,38,40,42,49,51,55,59,61 In the meta-analysis, both an immediate reduction in asthma exacerbations requiring hospital attendance (five studies, 684826 events; -9.83% [95% CI -16.62 to -3.04]; figure 2B) and an additional gradual reduction were seen (four studies, 243 377 events; -5.94% per year [95% CI -11.48 to -0.41]; figure 3B). No change in asthma admissions was seen following a health reform legislation that provided smoking cessation services for Medicaid recipients in one study.18 Among three US studies18,49,50 with overlapping populations evaluating tobacco taxation and asthma exacerbations requiring hospital attendance, the study with the lowest risk of bias found no significant reductions following state-wide increases in cigarette excise tax (table 3).18

The association between smoke-free legislation and the incidence of hospital admissions for acute respiratory tract infections was reported in four studies (table 1). 16.18.19.64

In the meta-analysis, an immediate reduction was seen in respiratory tract infections (upper and lower respiratory tract infections combined) requiring hospital attendance (two studies, 1681020 events; -3.45% [95% CI -4.64 to -2.25]; figure 2C). For the studies that reported specifically on lower respiratory tract infections, the metaanalysis showed an immediate reduction in admissions for lower respiratory tract infections following smoke-free legislation (three studies, 887414 events; -18.48% [95% CI -32.79 to -4.17]; figure 2D). No additional gradual reduction in lower respiratory tract infections was observed (two studies; 748175 events: -6.81% per year [95% CI -20.63 to 7.01]; figure 3C). No significant association between smoke-free legislation and admissions for upper respiratory tract infections was seen in the meta-analysis (two studies; 1390056 events; 0.42%[95% CI -3.28 to 4.13]; figure 2E). One study¹⁸ reported that a health reform legislation that provided smoking cessation services for Medicaid recipients was associated with an immediate -6% (95% CI -10 to -1) decrease in hospital admissions for childhood upper respiratory tract infection, but not in admissions for lower respiratory tract infection (table 2). The same study18 evaluated the effect of tobacco taxation, showing a -9% decrease (95% CI -16 to -2) in lower respiratory tract infections requiring admission to hospital per USD\$ increase in cigarette excise tax at the state level (table 3).

We did not identify any studies assessing the effect of other MPOWER policies on child health.

In sensitivity analyses, inclusion of non-EPOC studies in the meta-analyses or restriction of the primary

analyses to studies with low to moderate risk of bias did not materially change the effect estimates for smoke-free legislation and our primary outcomes (appendix pp 35–39).

	Details of intervention	Population at risk (n)	Events (n)	Slope before intervention (% change in events per year)	Direct change in events (step change, %; 95% CI)	Sustained change in events per year (slope change, %; 95% CI)	Summary of findings
Preterm bir	th						
Hawkins (2014) ⁴⁶	Effect of cigarette excise tax increase (in USD\$; December 2010 rates) on mothers, by years of maternal education	9 981 855	NR	NR	White mothers: 0-11 years, -0·07% (-0·11 to -0·02); 12 years, -0·02% ((-0·05 to 0·01); 13-15 years, -0·01% (-0·03 to 0·00); ≥16 years, -0·00% ((-0·01 to 0·01) per USD\$ increase in tax	NA	Cigarette taxes were associated with a decrease in preterm birth among white mothers with the least amount of education
Hawkins (2014) ⁴⁶	Effect of cigarette excise tax increase (in USD\$; December 2010 rates) on mothers, by years of maternal education	2722 846	NR	NR	Black mothers: 0-11 years, -0·08% (-0·14 to -0·03); 12 years, -0·04% ((-0·07 to -0·01); 13-15 years, -0·03% (-0·05 to -0·01); ≥16 years, -0·01% ((-0·01 to -0·00) per USD\$ increase in tax	NA	Cigarette taxes were associated with a decrease in preterm births among black mothers with any level of education; among black mothers, there was a gradient across maternal education levels, with the largest decreases among mothers with the least amount of education
Hawkins (2014) ⁴⁶	Effect of cigarette excise tax increase (in USD\$; December 2010 rates) on mothers, by years of maternal education	2 444 673	NR	NR	Hispanic mothers: 0-11 years, 0-01% (-0-00 to 0-02); 12 years, -0-00% (-0-01 to 0-00); 13-15 years, -0-01% (-0-02 to 0-00); 2-16 years, -0-00% (-0-00 to 0-00) per USD\$ increase in tax	NA	Cigarette taxes were not associated with significant changes in preterm births among Hispanic mothers with any level of education
Hawkins (2014) ⁴⁶	Effect of cigarette excise tax increase (in USD\$; December 2010 rates) on mothers, by years of maternal education	804 447	NR	NR	Asian/Pacific Islander mothers: 0-11 years, 0-01% { (-0-01 to 0-04); 12 years, -0-01% (-0-01 to 0-00); 13-15 years, -0-00% { (-0-01 to 0-01); ≥16 years, 0-00% (-0-00 to 0-00) per USD\$ increase in tax	NA	Cigarette taxes were not associated with significant changes in preterm births among Asian/Pacific Islander mothers with any level of education
Hawkins (2014) ⁴⁶	Effect of cigarette excise tax increase (in USD\$; December, 2010, rates) on mothers, by years of maternal education	244 823	NR	NR	Native American/Alaska Native mothers: 0-11 years, -0·02% (-0·08 to 0·04); 12 years, 0·01% (-0·02 to 0·03); 13-15 years, 0·00% (-0·03 to 0·03); ≥16 years, -0·01% (-0·02 to 0·01) per USD\$ increase in tax	NA	Cigarette taxes were not associated with significant changes in preterm births among Native American/Alaska Native mothers with any level of education
Markowitz (2013) ³³	Cigarette excise tax increase (in 2008 USD\$) Cigarette price increase (in 2008 USD\$)	Maternal age <20 years: 54132 Maternal age 20-24 years: 101723 Maternal age 25-34 years: 183763 Maternal age >34 years: 53109	Maternal age <20 years: 5413 Maternal age 20-24 years: 7120 Maternal age 25-34 years: 11026 Maternal age >34 years: 3718	NR	Cigarette excise tax: maternal age <20 years, -2·0% (-4·0 to 0·0) per USD\$ increase in tax; maternal age 20-24 years, -0·7% (-1·4 to -0·0) per USD\$ increase in tax; maternal age 25-34 years, -0·2% (-1·0 to 0·6) per USD\$ increase in tax; maternal age >34 years, -1·0% (-1·9 to -0·1) per USD\$ increase in tax; Cigarette price: NR	NA	State-wide increases in cigarette excise tax were associated with a 0-7 percentage point decrease in preterm births among women aged 20-24 years, and a 1-0 percentage point decrease among women aged >34 years

Hawkins (2016) ¹⁸ Landers	erbations requiring hospital at Cigarette excise tax increase in USD\$ Cigarette excise tax increase in USD\$	NR	128 807 NR	NR	-5% (-11 to 1) per USD\$ increase in tax	NA	(Continued from previous page State-wide increase in cigarette excise tax was not associated with significant changes in
Hawkins (2016) ¹⁸ Landers	Cigarette excise tax increase in USD\$ Cigarette excise tax increase in	NR		NR	- '	NA	excise tax was not associated with significant changes in
(2016)¹8 Landers	USD\$ Cigarette excise tax increase in			NK	- '	NA	excise tax was not associated with significant changes in
		NR	NR				emergency department visits for paediatric asthma
				Mean rate across all states and years: 9·02 per 10 000 (SD 9·66; range 0·00– 144·47)	-0-53%\$ (-0-99 to -0-06) per USD\$ increase in tax	NA	State-wide increase in cigarette excise tax was associated with a 0-5 percentage point decrease in asthma discharge rates
(2013)50	USD\$0-69 cigarette excise tax increase; USD\$0-35 cigarette excise tax increase	28 498 070	702 771	0-04	USD\$0-69 cigarette excise tax increase: -11-01% (-24-71 to 2-77); USD\$0-35 cigarette excise tax increase: -22-02% (-33-46 to -9-95)	USD\$0.69 cigarette excise tax increase: 4.88% (1-29 to 8-59) USD\$0-35 cigarette excise tax increase: -4-72% (-8-01 to -1-44)	The first cigarette excise tax increase (USD\$0.69) was not associated with significant immediate changes, but was associated with a significant, gradual increase in asthma-relatec hospital admissions of 0.5% per year; the second cigarette excise tax increase (USD\$0.35) was associated with both a 22% immediate decrease as well as a gradual 5% decrease in asthma-related hospital admissions per year
Upper RTI ad	missions						
	Cigarette excise tax increase in USD\$	NR	410 686	NR	-2% (-6% to 2%) per USD\$ increase in tax	NA	State-wide increase in cigarette excise tax was not associated with significant changes in emergency department visits for upper RTIs
Lower RTI ad	missions						
	Cigarette excise tax increase in USD\$	NR	139 239	NR	-9% (-16 to -2) per USD\$ increase in tax	NA	State-wide increase in cigarette excise tax was associated with a 9% decrease in emergency department visits for lower RTIs
IA=not applica	ble. NR=not reported. RTI=respirat	ory tract infection.					

Point estimates for the association between smoke-free legislation and our primary outcomes were generally much larger when subgroup analyses were restricted to studies assessing comprehensive smoke-free laws than when studies assessing partial smoke-free laws were analysed (preterm birth: seven studies, 9 355 359 individuals, $-5 \cdot 12\%$ [95% CI $-7 \cdot 24$ to $-2 \cdot 99$]; hospital attendances for asthma: four studies, 556019 events, $-12 \cdot 49\%$ [$-19 \cdot 78$ to $-5 \cdot 20$]; appendix, pp 40–44).

11 studies assessed whether the association between implementation of tobacco control policies and child health varied according to indicators of socioeconomic status (appendix pp 45, 46). 16,29,30,33,44,65,51,54,55,62,63 One study 16 showed that the most deprived children experienced the

largest gradual reduction in hospital admissions for respiratory tract infection following smoke-free legislation (-1.5% per year [95% CI -2.1 to -1.0]). In two studies, 44.46 improvements in perinatal outcomes were greater among babies born to parents with low levels of education following smoke-free legislation than among those born to parents with high levels of education,44 and among babies born to black mothers with any level of education and to white mothers with low levels of education following tobacco tax increases.46 Other studies did not identify a clear socioeconomic gradient in the association between tobacco control policies and child health.

27 studies assessed the association between tobacco control policies and secondary outcomes (appendix,

pp 47–76). In the meta-analyses (appendix pp 77–85), smoke-free legislation was associated with immediate reductions in very preterm birth (five studies; 3 354636 individuals; -9 99% [95% CI -15 74 to -4 24]), low birthweight (nine studies; 35206918 individuals, -2.77% [-4.36 to -1.19]), and small for gestational age births (eight studies; 27649380 individuals; -1.84% [-3.21 to -0.47]), a gradual reduction in very small for gestational age births (two studies; 1298276 individuals; -0.60% per year [-0.60 to -0.60]), and a small increase in birthweight (seven studies; 3238575 individuals; 12.45 g [95% CI 2.09-22.81]). No significant changes in other secondary outcomes were seen following smokefree legislation. Legislation to promote prenatal care, including smoking cessation services for low-income pregnant women, was not associated with a change in small for gestational age births in one US study.47 In another US study,28 although such legislation was associated with increased duration of gestation, depending on time of enrolment (308521 participants; 0.063 weeks [95% CI 0.008-0.118] among women who enrolled in the Medicaid insurance programme before or during pregnancy and 0.086 weeks [0.004-0.168] among women who enrolled during pregnancy), it was not associated with a change in birthweight (appendix pp 66, 67). One study showed reductions in extremely and very preterm births following tobacco tax increases,53 with two others also showing an increase in gestation.^{28,35} Among five studies assessing the link between tobacco tax and birthweight, two showed a positive effect, 39,46 albeit of very small magnitude. Accordingly, only one of these five studies showed a reduction in low birthweight following tobacco tax increases.46 This study also found reductions in small for gestational age births; both associations were confined to low socioeconomic groups. 46 In two studies assessing very low birthweight, no changes were seen following tobacco tax increases.^{39,53} Tobacco taxes were associated with a decreased risk of infant mortality in two studies assessing this association.^{57,60} In one of these studies, however, an increase in fetal deaths was also observed.60 One study showed significant reductions in paediatric asthma prevalence following tobacco tax increases.33

Discussion


This systematic review and meta-analysis provides considerable evidence indicating child health benefits associated with implementation of MPOWER policies. By pooling data of 27.5 million births, $685\,000$ hospital admissions for asthma, and 2.3 million hospital admissions for respiratory tract infections, we found a 3.7% reduction in preterm births, a 9.8% reduction in childhood hospital admissions for asthma, and an 18.5% reduction in hospital admissions for lower respiratory tract infections following implementation of smoke-free legislation. Subgroup analyses suggested that health benefits were increased when the most

comprehensive laws were applied. We also identified several studies indicating that tobacco tax increases and governmental support for smoking cessation services could benefit child health. Taken together with substantial existing evidence on the effectiveness of tobacco control policies in improving adult health, these findings provide strong support for implementation of such policies comprehensively across the world.

This study is, to our knowledge, the most comprehensive assessment done to date of the effect of tobacco control policies on perinatal and child health outcomes. On the basis of our previous work.15 and the challenges of evaluating governmental policies through randomised trials,69,70 we anticipated that most eligible studies would be of quasi-experimental design. We therefore followed EPOC guidelines to restrict our primary analyses to study types that were considered to be at lowest risk of bias. We confirmed the robustness of our findings via a number of prespecified sensitivity analyses, which indicated that our findings were not sensitive to exclusion of studies with a high risk of bias or inclusion of purely observational studies. Our work builds on existing evidence since it focuses on all available evidence on the effect of tobacco control policies on perinatal and child health. The consistency of this evidence, in our view, supports the validity of our findings.

However, our study has some limitations. The risks of residual confounding and bias in quasi-experimental studies—due to non-random allocation of the intervention and the absence of a control group—need to be considered when interpreting the results. Additional limitations include between-study heterogeneity in methodology, differences in follow-up duration and diagnosis ascertainment, the absence of assessment of the likely causal pathways between the policies and their health effects in several studies, and the low number of studies in each meta-analysis, which precluded assessment of publication bias for most outcomes and the use of meta-regression.

This study adds to our previous work.15 We identified an additional 24 studies on the effect of smoke-free legislation on child health, comprising additional data from more than 10 million births, 4.6 million GP diagnoses, and 2.2 million hospital admissions. These additional studies allowed us, for the first time, to identify the association between smoke-free legislation and reductions in severe respiratory tract infections, which is particularly relevant since respiratory tract infections account for the vast majority of the global burden of disease resulting from second-hand smoke exposure in children.1 We also broadened the scope of this study to include all MPOWER policies, identifying several studies on the effect of tobacco tax increases and smoking cessation services on child health. We also identified one study evaluating a tobacco control policy that could not be classified according to WHO's MPOWER Framework. Following an increase in the



(A) Preterm birth. (B) Asthma exacerbations requiring hospital attendance. (C) Respiratory tract infections requiring hospital attendance. (D) Lower respiratory tract infections requiring hospital attendance. (E) Upper respiratory tract infections requiring hospital attendance.

minimum legal age to purchase cigarettes from 18 years to 21 years in the US state of Pennsylvania, a 1.4 (95% CI -2.6 to -0.2) percentage point reduction in low birthweight was observed, which was largest among smoking mothers and associated with a significant reduction in prenatal cigarette consumption.⁷²

Socioeconomic disparities in smoking and related morbidity are widely documented and affect both adults and children. For example, such disparities were estimated to account for 38% of the inequality in stillbirths and 31% of the inequality in infant deaths in Scotland.⁷³ Previous systematic reviews⁷⁴⁻⁷⁶ showed that, among MPOWER measures, tobacco taxation has the greatest potential to reduce socioeconomic disparities associated with smoking in both young people and adults. We identified some evidence suggesting a pro-equity effect of both tobacco taxation and smoke-free legislation on early-life health. Since smokers are over-represented among deprived communities, such relative benefits of tobacco control policies translate into larger absolute effects in children from low socioeconomic groups than in children from high socioeconomic groups.

Given the inherent restrictions in attributing causality from quasi-experimental studies, it is important to interpret the findings in light of circumstantial evidence supporting the link between tobacco control policies and child health benefits. We have previously described the main likely causal pathways.23 Tobacco smoke exposure during fetal stages and childhood is associated with various adverse perinatal and child health outcomes. 4-6,8,77-83 Several studies have shown substantial reductions in maternal smoking^{31,34,52,56,84,85} and in secondhand smoke exposure among adults (including pregnant women) and children after implementation of tobacco control policies (appendix pp 86-89). 12,13,86-90 Whereas smoke-free laws specifically target public spaces, various studies have shown subsequent increases in smoking cessation and reduced initiation, 12,91,92 as well as changes in social norms leading to decreased smoking in the home environment, $^{93-97}$ which is probably the primary source of second-hand smoke exposure among children. Our study provides further support for a causal association, since we found the largest decreases in our outcomes of interest when comprehensive smoke-free legislation was considered. This observation is suggestive of a dose-response association, which has previously also been identified for adult studies.98 Because of the low number of studies in individual meta-analyses we did not formally test for this interaction, and future efforts to do so might strengthen our findings as more evidence becomes available.

The global health burden of tobacco use is tremendous and its total global economic cost is estimated to be around USD\$1.4 trillion.99 Despite global progress in tobacco control, over a third of the world's population remains unprotected by any MPOWER policy at the recommended level.^{2,11} This issue is important because 40–50% of children worldwide are regularly exposed to tobacco smoke, and tobacco control policies have substantial potential to reduce the associated burden of death and disease.1 This global burden is acknowledged by the prioritisation within SDG 3 of more effective FCTC implementation and its aim to reduce early-life mortality; our data now show that these initiatives can act synergistically. Because our effect estimates are expressed as relative changes, background prevalence of smoking and second-hand smoke exposure, and of the health outcomes evaluated, should be considered when extrapolating our findings to local contexts. We did not formally assess the comparative effectiveness or costeffectiveness of different MPOWER policies. Tax increases are considered to be the most effective measure to reduce smoking prevalence,² and although our review indicates that tobacco taxation is likely to be associated with child health benefits, the evidence was particularly strong for smoke-free legislation. Smoke-free laws are the tobacco control policy most strongly supported by the public and appear to be the most straightforward measure to protect child health, particularly when implemented comprehensively.¹² The synergistic effect of various policies

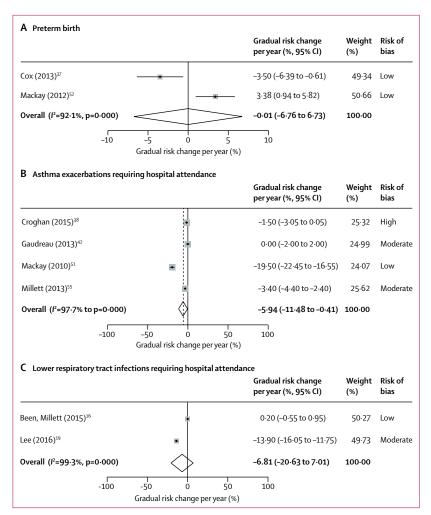


Figure 3: Meta-analysis of gradual changes in primary outcomes after implementation of smoke-free legislation

(A) Preterm birth. (B) Asthma exacerbations requiring hospital attendance. (C) Lower respiratory tract infections requiring hospital attendance.

implemented at the highest recommended levels in reducing smoking prevalence should be considered when planning policy changes,¹⁴ which, when implemented as part of a strong tobacco control programme, can be highly cost-effective.^{100,101} Ongoing monitoring is needed to continue to evaluate the effectiveness of policies aimed at reducing the impact of tobacco, in particular the effectiveness of novel endgame strategies targeted at ending rather than controlling the global tobacco epidemic.¹⁰²

Reports indicate that at least two of five people living in low-income and middle-income countries remain unprotected by any MPOWER policy measure,² and that wide variations in implementation and compliance are present across these countries.¹⁰³ This finding is of concern, since these countries have the largest burden of tobacco-related illness and death, and harbour nearly 80% of the world's smokers.² We highlight an important gap in

the literature as more research is required in low-income and middle-income countries to understand the effect of tobacco control policies in these regions. Modelling approaches are increasingly being used to estimate the effect of tobacco control policies in low-income and middle-income countries, and original studies are now becoming available.104,105 Efforts are underway to address the current absence of a child health focus in this area, which will be essential to inform the global policy agenda. Furthermore, we found no studies specifically evaluating early-life health outcomes in relation to legislation to prohibit tobacco advertising and sponsorship, or warnings against the dangers of tobacco. Priority should be given to establishing a core set of outcomes related to perinatal and child health, alongside adult health, for all future studies examining the effect of tobacco control policies.

In conclusion, given the positive findings of this systematic review it is crucial that the uptake of comprehensive tobacco control policies is accelerated worldwide to further protect children from the health hazards of tobacco smoke exposure, 106 in parallel with efforts to evaluate the effectiveness of novel policy initiatives.

Contributors

JVB and AS secured funding for this work. JVB, JPM, CM, SB, and AS designed the study and wrote the protocol. TF and AK did the study search, study selection, data extraction, and risk of bias assessment. JVB supervised all the steps in the review process. TF did the data analysis and created the figures. All authors interpreted the findings. TF, AK, and JVB drafted the manuscript and appendix. AS supervised the writing, and JPM, CM, and SB provided feedback.

Declaration of interests

We declare no competing interests.

Acknowledgments

This study was funded by the Scottish Government Chief Scientist Office (CSO), and by personal fellowships to JVB from the Netherlands Lung Foundation (4.2.14.063]O) and the Erasmus MC. AS is supported by the Farr Institute. CM is funded by an NIHR Research Professorship award. We thank Wichor Bramer for assistance in preparing the search strategy; Amanda Amos, Anna Gilmore, Stanton Glantz, Summer Hawkins, Zubair Kabir, David Levy, Daniel Mackay, and Sara Markowitz for providing advice as members of the expert panel; Ioannis Bakolis, Bianca Cox, Summer Hawkins, Julian Johnsen, Glenn Landers, Britt McKinnon, and Yelena Tarasenko for providing additional information or data upon request on behalf of all authors of their respective articles; and Daan Nieboer and Chris Weir for providing assistance in the statistical analyses.

References

- Oberg M, Jaakkola MS, Woodward A, Peruga A, Pruss-Ustun A. Worldwide burden of disease from exposure to second-hand smoke: a retrospective analysis of data from 192 countries. *Lancet* 2011; 377: 139–46.
- 2 WHO. WHO report on the global tobacco epidemic, 2017. Monitoring tobacco use and prevention policies. Geneva: World Health Organization, 2017.
- 3 Blencowe H, Cousens S, Oestergaard MZ, et al. National, regional, and worldwide estimates of preterm birth rates in the year 2010 with time trends since 1990 for selected countries: a systematic analysis and implications. *Lancet* 2012: 379: 2162–72.
- 4 Flenady V, Koopmans L, Middleton P, et al. Major risk factors for stillbirth in high-income countries: a systematic review and meta-analysis. *Lancet* 2011; 377: 1331–40.
- 5 Leonardi-Bee J, Britton J, Venn A. Secondhand smoke and adverse fetal outcomes in nonsmoking pregnant women: a meta-analysis. *Pediatrics* 2011; 127: 734–41.

- 6 Leonardi-Bee J, Smyth A, Britton J, Coleman T. Environmental tobacco smoke and fetal health: systematic review and meta-analysis. Arch Dis Child Fetal Neonatal Ed 2008; 93: 651-61
- 7 Pineles BL, Hsu S, Park E, Samet JM. Systematic review and meta-analyses of perinatal death and maternal exposure to tobacco smoke during pregnancy. Am J Epidemiol 2016; 184: 87–97.
- 8 Zhang K, Wang X. Maternal smoking and increased risk of sudden infant death syndrome: a meta-analysis. Leg Med 2013; 15: 115–21.
- 9 Simons E, To T, Moineddin R, Stieb D, Dell SD. Maternal second-hand smoke exposure in pregnancy is associated with childhood asthma development. J Allergy Clin Immunol Pract 2014; 2: 201–07
- 10 WHO. Guidelines for implementation of Article 13 of the WHO Framework Convention on Tobacco Control (tobacco advertising, promotion, and sponsorship). Geneva: World Health Organization, 2008
- 11 GBD 2015 Tobacco Collaborators. Smoking prevalence and attributable disease burden in 195 countries and territories, 1990–2015: a systematic analysis from the Global Burden of Disease Study 2015. Lancet 2017; 389: 1885–906.
- 12 Hoffman SJ, Tan C. Overview of systematic reviews on the health-related effects of government tobacco control policies. BMC Public Health 2015; 15: 744.
- 13 Frazer K, Callinan JE, McHugh J, et al. Legislative smoking bans for reducing harms from secondhand smoke exposure, smoking prevalence and tobacco consumption. *Cochrane Database Syst Rev* 2016; 2: cd005992.
- 14 Gravely S, Glovino GA, Craig L, et al. Implementation of key demand-reduction measures of the WHO Framework Convention on Tobacco Control and change in smoking prevalence in 126 countries: an association study. *Lancet Public Health* 2017; 2: e166–74.
- 15 Been JV, Nurmatov UB, Cox B, Nawrot TS, van Schayck CP, Sheikh A. Effect of smoke-free legislation on perinatal and child health: a systematic review and meta-analysis. *Lancet* 2014; 383: 1549–60.
- 16 Been JV, Millett C, Lee JT, van Schayck CP, Sheikh A. Smoke-free legislation and childhood hospitalisations for respiratory tract infections. Eur Respir J 2015; 46: 697–706.
- 17 Been JV, Szatkowski L, van Staa TP, et al. Smoke-free legislation and the incidence of paediatric respiratory infections and wheezing/asthma: interrupted time series analyses in the four UK nations. Sci Rep 2015; 5: 15246.
- 18 Hawkins SS, Hristakeva S, Gottlieb M, Baum CF. Reduction in emergency department visits for children's asthma, ear infections, and respiratory infections after the introduction of state smoke-free legislation. Prev Med 2016; 89: 278–85.
- 19 Lee SL, Wong WH, Lau YL. Smoke-free legislation reduces hospital admissions for childhood lower respiratory tract infection. *Tob Control* 2016; 25: e90–94.
- 20 Been JV, Mackenbach JP, Millett C, Basu S, Sheikh A. Tobacco control policies and perinatal and child health: a systematic review and meta-analysis protocol. BMJ Open 2015; 5: e008398.
- 21 Liberati A, Altman DG, Tetzlaff J, et al. The PRISMA statement for reporting systematic reviews and meta-analyses of studies that evaluate health care interventions: explanation and elaboration. PLoS Med 2009; 6: e1000100.
- 22 Reeves BC, Deeks JJ, Higgins JPT, Wells GA. Chapter 13: including non-randomized studies. In: Higgins JPT, Green S, eds. Cochrane Handbook for Systematic Reviews of Interventions, version 5.1.0 (updated March 2011). London: The Cochrane Collaboration, 2011.
- Faber T, Been JV, Reiss IK, Mackenbach JP, Sheikh A. Smoke-free legislation and child health. NPJ Prim Care Respir Med 2016; 26: 16067
- 24 Wagijo MA, Sheikh A, Duijts L, Been JV. Reducing tobacco smoking and smoke exposure to prevent preterm birth and its complications. *Paediatr Respir Rev* 2017; 22: 3–10.
- 25 GBD 2015 Disease and Injury Incidence and Prevalence Collaborators. Global, regional, and national incidence, prevalence, and years lived with disability for 310 diseases and injuries, 1990–2015: a systematic analysis for the Global Burden of Disease Study 2015. Lancet 2016; 388: 1545–602.

- 26 Cochrane Effective Practice and Organisation of Care Review Group. Suggested risk of bias criteria for EPOC reviews. http://epoc.cochrane.org/sites/epoc.cochrane.org/files/public/uploads/Resources-for-authors2017/suggested_risk_of_bias_criteria_for_epoc_reviews.docx (accessed Aug 3, 2017).
- 27 Effective Public Health Practice Project. Quality assessment tool for quantitative studies. http://www.ephpp.ca/PDF/Quality%20 Assessment%20Tool_2010_2.pdf (accessed July 13, 2017).
- 28 Adams EK, Markowitz S, Dietz PM, Tong VT. Expansion of Medicaid covered smoking cessation services: maternal smoking and birth outcomes. Medicare Medicaid Res Rev 2013; 3: e1–23.
- 29 Amaral M. The effect of local smoking ordinances on fetal development: evidence from California. Working paper, University of the Pacific, 2009: 1–27.
- 30 Bakolis I, Kelly R, Fecht D, et al. Protective effects of smoke-free legislation on birth outcomes in England—a regression discontinuity design. *Epidemiology* 2016; 27: 810–18.
- 31 Bartholomew KS, Abouk R. The effect of local smokefree regulations on birth outcomes and prenatal smoking. Matern Child Health J 2016; 20: 1526–38.
- 32 Been JV, Mackay DF, Millett C, Pell JP, van Schayck OCP, Sheikh A. Impact of smoke-free legislation on perinatal and infant mortality: a national quasi-experimental study. Sci Rep 2015; 5: 13020.
- 33 Bhai M. Understanding the gradient in childhood asthma: the effect of cigarette taxes on inequality. PhD thesis, University of Illinois at Chicago, 2014.
- 34 Bharadwaj P, Johnsen JV, Loken KV. Smoking bans, maternal smoking and birth outcomes. J Public Econ 2014; 115: 72–93.
- 35 Briggs RJ. The impact of smoking bans on birth weight: is less more? In: Essays on the economics of indoor and outdoor environments. PhD thesis, The University of Texas at Austin, 2009: 64–96.
- 36 Ciaccio CE, Gurley-Calvez T, Shireman TI. Indoor tobacco legislation is associated with fewer emergency department visits for asthma exacerbation in children. Ann Allergy Asthma Immunol 2016; 117: 641–45.
- 37 Cox B, Martens E, Nemery B, Vangronsveld J, Nawrot TS. Impact of a stepwise introduction of smoke-free legislation on the rate of preterm births: analysis of routinely collected birth data. BMJ 2013; 346: f441.
- 38 Croghan IT, Ebbert JO, Hays JT, et al. Impact of a countywide smoke-free workplace law on emergency department visits for respiratory diseases: a retrospective cohort study. BMC Pulm Med 2015: 15: 1–8.
- 39 Evans WN, Ringel JS. Can higher cigarette taxes improve birth outcomes? *J Public Econ* 1999; 72: 135–54.
- 40 Galán I, Simón L, Boldo E, et al. Changes in hospitalizations for chronic respiratory diseases after two successive smoking bans in Spain. PLoS One 2017; 12: e0177979.
- 41 Gao J, Baughman RA. Do smoking bans improve infant health? Evidence from U.S. births: 1995–2009. East Econ J 2017; 43: 472–95.
- 42 Gaudreau K, Sanford CJ, Cheverie C, McClure C. The effect of a smoking ban on hospitalization rates for cardiovascular and respiratory conditions in Prince Edward Island, Canada. PLoS One 2013; 8: e56102.
- 43 Hade E. Analysis of the association between birth outcomes and the Ohio tobacco ban. In: Analyses of the impact of the Ohio smoke-free workplace act. Columbus, OH: Ohio Department of Health, 2011; 24–29. http://www.rosscountyhealth.com/brochures/ ODHAnalysis.pdf (accessed July 13, 2017).
- 44 Hajdu T, Hajdu G. Smoking ban and health at birth [preliminary discussion paper]. Budapest, Hungary: Institute of Economics, Centre for Economic and Regional Studies, Hungarian Academy of Sciences, 2017. http://real.mtak.hu/49950/1/MTDP1706.pdf (accessed July 13, 2017).
- 45 Hankins S, Tarasenko Y. Do smoking bans improve neonatal health? Health Serv Res 2016; 51: 1858–78.
- 46 Hawkins SS, Baum CF, Oken E, Gillman MW. Associations of tobacco control policies with birth outcomes. *JAMA Pediatr* 2014; 168: 186–96.
- 47 Jarlenski M, Bleich SN, Bennett WL, Stuart EA, Barry CL. Medicaid enrollment policy increased smoking cessation among pregnant women but had no impact on birth outcomes. Health Aff 2014; 33: 997–1005.

- 48 Kabir Z, Daly S, Clarke V, Keogan S, Clancy L. Smoking ban and small-for-gestational age births in Ireland. PLoS One 2013; 8: e57441
- 49 Landers G. The impact of smoke-free laws on asthma discharges: a multistate analysis. *Am J Public Health* 2014; **104**: e74–79.
- 50 Ma ZQ, Kuller LH, Fisher MA, Ostroff SM. Use of interrupted time-series method to evaluate the impact of cigarette excise tax increases in Pennsylvania, 2000–2009. Prev Chronic Dis 2013; 10: e169.
- 51 Mackay D, Haw S, Ayres JG, Fischbacher C, Pell JP. Smoke-free legislation and hospitalizations for childhood asthma. N Engl J Med 2010: 363: 1139–45.
- Mackay DF, Nelson SM, Haw SJ, Pell JP. Impact of Scotland's smoke-free legislation on pregnancy complications: retrospective cohort study. PLoS Med 2012; 9: e1001175.
- 53 Markowitz S, Adams EK, Dietz PM, Kannan V, Tong VT. Tobacco control policies, birth outcomes, and maternal human capital. *J Hum Cap* 2013; 7: 130–60.
- McKinnon B, Auger N, Kaufman JS. The impact of smoke-free legislation on educational differences in birth outcomes. J Epidemiol Community Health 2015; 69: 937–43.
- 55 Millett C, Lee JT, Laverty AA, Glantz SA, Majeed A. Hospital admissions for childhood asthma after smoke-free legislation in England. *Pediatrics* 2013; 131: e495–501.
- 56 Page RL, Slejko JF, Libby AM. A citywide smoking ban reduced maternal smoking and risk for preterm births: a colorado natural experiment. J Women's Health 2012; 21: 621–27.
- 77 Patrick SW, Warner KE, Pordes E, Davis MM. Cigarette tax increase and infant mortality. *Pediatrics* 2016; 137: 1–8.
- 58 Peelen MJ, Sheikh A, Kok M, et al. Tobacco control policies and perinatal health: a national quasi-experimental study. Sci Rep 2016; 6: 23907.
- 59 Rayens MK, Burkhart PV, Zhang M, et al. Reduction in asthma-related emergency department visits after implementation of a smoke-free law. J Allergy Clin Immunol 2008; 122: 537–41.
- 60 Sen A, Pierard E. Estimating the effects of cigarette taxes on birth outcomes. Can Public Policy 2011; 37: 257–76.
- 61 Shetty KD, DeLeire T, White C, Bhattacharya J. Changes in U.S. hospitalization and mortality rates following smoking bans. J Pol Anal Manag 2011; 30: 6–28.
- 62 Simón L, Pastor-Barriuso R, Boldo E, et al. Smoke-free legislation in Spain and prematurity. *Pediatrics* 2017; **139**: e20162068.
- 63 Vicedo-Cabrera AM, Schindler C, Radovanovic D, et al. Benefits of smoking bans on preterm and early-term births: a natural experimental design in Switzerland. *Tob Control* 2016; 25: e135–41.
- 64 Vicedo-Cabrera AM, Röösli M, Radovanovic D, et al. Cardiorespiratory hospitalisation and mortality reductions after smoking bans in Switzerland. Swiss Med Wkly 2017; 146: w14381.
- 65 Bianchi M, Campi R, Bonati M. Smoke-free legislation and asthma. N Eng J Med 2011; 364: 87–88.
- 66 Dove MS, Dockery DW, Connolly GN. Smoke-free air laws and asthma prevalence, symptoms, and severity among nonsmoking youth. *Pediatrics* 2011; 127: 102–09.
- 67 Kabir Z, Clarke V, Conroy R, McNamee E, Daly S, Clancy L. Low birthweight and preterm birth rates 1 year before and after the Irish workplace smoking ban. BJOG 2009; 116: 1782–87.
- 68 Venkataramani AS, Bor J, Jena AB. Regression discontinuity designs in healthcare research. *BMJ* 2016; **352**: i1216.
- 69 Biglan A, Ary D, Wagenaar AC. The value of interrupted time-series experiments for community intervention research. *Prev Sci* 2000; 1: 31–49.
- 70 Kontopantelis E, Doran T, Springate DA, Buchan I, Reeves D. Regression based quasi-experimental approach when randomisation is not an option: interrupted time series analysis. BMJ 2015; 350: h2750.
- 71 Been JV, Sheikh A. Investigating the link between smoke-free legislation and stillbirths. Expert Rev Respir Med 2016; 10: 109–12.
- 72 Yan J. The effects of a minimum cigarette purchase age of 21 on prenatal smoking and infant health. East Econ J 2014; 40: 289–308.
- 73 Gray R, Bonellie SR, Chalmers J, et al. Contribution of smoking during pregnancy to inequalities in stillbirth and infant death in Scotland 1994–2003: retrospective population based study using hospital maternity records. BMJ 2009; 339: b3754.

- 74 Brown T, Platt S, Amos A. Equity impact of interventions and policies to reduce smoking in youth: systematic review. *Tob Control* 2014: 23: e98–105.
- 75 Brown T, Platt S, Amos A. Equity impact of population-level interventions and policies to reduce smoking in adults: a systematic review. *Drug Alcohol Depend* 2014; 138: 7–16.
- 76 Hill S, Amos A, Clifford D, Platt S. Impact of tobacco control interventions on socioeconomic inequalities in smoking: review of the evidence. *Tob Control* 2014; 23: e89–97.
- 77 Hackshaw A, Rodeck C, Boniface S. Maternal smoking in pregnancy and birth defects: a systematic review based on 173 687 malformed cases and 11.7 million controls. Hum Reprod Update 2011; 17: 589–604.
- 78 Jones LL, Hashim A, McKeever T, Cook DG, Britton J, Leonardi-Bee J. Parental and household smoking and the increased risk of bronchitis, bronchiolitis and other lower respiratory infections in infancy: systematic review and meta-analysis. Respir Res 2011; 12: 5.
- 79 Ko TJ, Tsai LY, Chu LC, et al. Parental smoking during pregnancy and its association with low birth weight, small for gestational age, and preterm birth offspring: a birth cohort study. *Pediatr Neonatol* 2014: 55: 20–27.
- 80 US Department of Health and Human Services. The health consequences of smoking—50 years of progress. A report of the Surgeon General. Atlanta, GA: US Department of Health and Human Services, Centers for Disease Control and Prevention, National Center for Chronic Disease Prevention and Health Promotion, Office on Smoking and Health, 2014.
- 81 Shah NR, Bracken MB. A systematic review and meta-analysis of prospective studies on the association between maternal cigarette smoking and preterm delivery. Am J Obstet Gynecol 2000; 182: 465–72.
- 82 Silvestri M, Franchi S, Pistorio A, Petecchia L, Rusconi F. Smoke exposure, wheezing, and asthma development: a systematic review and meta-analysis in unselected birth cohorts. Pediatr Pulmonol 2015; 50: 353–62.
- 83 Vardavas CI, Hohmann C, Patelarou E, et al. The independent role of prenatal and postnatal exposure to active and passive smoking on the development of early wheeze in children. Eur Respir J 2016; 48: 115–24.
- 84 Adams EK, Markowitz S, Kannan V, Dietz PM, Tong VT, Malarcher AM. Reducing prenatal smoking: the role of state policies. Am J Prev Med 2012; 43: 34–40.
- 85 Nguyen KH, Wright RJ, Sorensen G, Subramanian SV. Association between local indoor smoking ordinances in Massachusetts and cigarette smoking during pregnancy: a multilevel analysis. *Tob Control* 2013; 22: 184–89.
- 86 Akhtar PC, Currie DB, Currie CE, Haw SJ. Changes in child exposure to environmental tobacco smoke (CHETS) study after implementation of smoke-free legislation in Scotland: national cross sectional survey. BMJ 2007; 335: 545.
- 87 Bell R, Glinianaia SV, Waal ZV, et al. Evaluation of a complex healthcare intervention to increase smoking cessation in pregnant women: interrupted time series analysis with economic evaluation. *Tob Control* 2017; published online Feb 15. DOI:10.1136/ tobaccocontrol-2016-053476.
- 88 Holliday JC, Moore GF, Moore LA. Changes in child exposure to secondhand smoke after implementation of smoke-free legislation in Wales: a repeated cross-sectional study. BMC Public Health 2009; 9: 430.
- 89 Jarvis MJ, Sims M, Gilmore A, Mindell J. Impact of smoke-free legislation on children's exposure to secondhand smoke: cotinine data from the Health Survey for England. *Tob Control* 2012; 21: 18–23.

- Moore GF, Currie D, Gilmore G, Holliday JC, Moore L. Socioeconomic inequalities in childhood exposure to secondhand smoke before and after smoke-free legislation in three UK countries. *J Public Health* 2012; 34: 599–608.
- 91 Katikireddi SV, Der G, Roberts C, Haw S. Has childhood smoking reduced following smoke-free public places legislation? A segmented regression analysis of cross-sectional UK school-based surveys. Nicotine Tob Res 2016; 18: 1670–74.
- 92 Shang C. The effect of smoke-free air law in bars on smoking initiation and relapse among teenagers and young adults.

 Int J Environ Res Public Health 2015; 12: 504–20.
- Oheng KW, Glantz SA, Lightwood JM. Association between smokefree laws and voluntary smokefree-home rules. Am J Prev Med 2011; 41: 566–72.
- 94 Lee JT, Glantz SA, Millett C. Effect of smoke-free legislation on adult smoking behaviour in England in the 18 months following implementation. PLoS One 2011; 6: e20933.
- 95 Mons U, Nagelhout GE, Allwright S, et al. Impact of national smoke-free legislation on home smoking bans: findings from the International Tobacco Control Policy Evaluation Project Europe Surveys. Tob Control 2013; 22: e2–9.
- 96 Moore GF, Moore L, Littlecott HJ, et al. Prevalence of smoking restrictions and child exposure to secondhand smoke in cars and homes: a repeated cross-sectional survey of children aged 10–11 years in Wales. BMJ Open 2015; 5: e006914.
- Nazar GP, Lee JT, Glantz SA, Arora M, Pearce N, Millett C. Association between being employed in a smoke-free workplace and living in a smoke-free home: evidence from 15 low and middle income countries. Prev Med 2014; 59: 47–53.
- 98 Tan CE, Glantz SA. Association between smokefree legislation and hospitalizations for cardiac, cerebrovascular and respiratory diseases: a meta-analysis. *Circulation* 2012; 126: 2177–83.
- 99 US National Cancer Institute, WHO. The economics of tobacco and tobacco control. National Cancer Institute Tobacco Control Monograph 21. NIH Publication No. 16-CA-8029A. Bethesda, MD: U.S. Department of Health and Human Services, National Institutes of Health, National Cancer Institute; and Geneva: World Health Organization, 2016.
- 100 Kalkhoran S, Glantz SA. Smoke-free policies: cleaning the air with money to spare. *Lancet* 2014; 383: 1526–28.
- 101 Lightwood J, Glantz SA. The effect of the California tobacco control program on smoking prevalence, cigarette consumption, and healthcare costs: 1989–2008. PLoS One 2013; 8: e47145.
- 102 McDaniel PA, Smith EA, Malone RE. The tobacco endgame: a qualitative review and synthesis. Tob Control 2016; 25: 594–604.
- 103 Husain MJ, English LM, Ramanandraibe N. An overview of tobacco control and prevention policy status in Africa. Prev Med 2016; 91s: \$16-22
- 104 Basu S, Glantz S, Bitton A, Millett C. The effect of tobacco control measures during a period of rising cardiovascular disease risk in India: a mathematical model of myocardial infarction and stroke. PLoS Med 2013; 10: e1001480.
- 105 Kalkhoran S, Sebrié EM, Sandoya E, Glantz SA. Effect of Uruguay's national 100% smokefree law on emergency visits for bronchospasm. Am J Prev Med 2015; 49: 85–88.
- 106 Toebes B, Gispen ME, Been JV, Sheikh A. A missing voice: the human rights of children to a tobacco-free environment. *Tob Control* 2017; published online July 12. DOI:10.1136/ tobaccocontrol-2017-053657.